

# 2018 School Progress Report

#### Inter-American Elementary Magnet School

851 W Waveland Ave Chicago, IL 60613 (773)534-5490 • http://www.iamschicago.com • @ChiPubSchools

Level 1+
Level 1
Level 2+
Level 2
Level 3
Not Enough Data

#### **School Quality Rating**

This school received a Level 1+ rating based on the CPS School Quality Rating Policy (SQRP). More information about what this rating means and how it is calculated is available at cps.edu/sqrp.

#### Accountability Status: Good Standing

This school is in Good Standing, based on this and last year's SQRP ratings. This means that the Local School Council (LSC) will oversee this school's funding allocations and Continuous Improvement Work Plan (CIWP). More information is available at cps.edu/LSC

## **Student Growth**

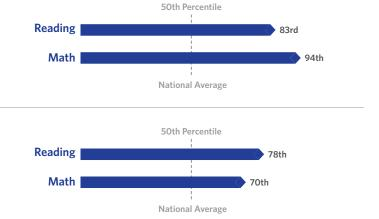


Student Growth at this school was far above average, which means the change in NWEA test scores between Spring 2017 and Spring 2018 was much greater at this school than at other schools nationally with the same pretest score.

### **Student Attainment**



Student Attainment at this school was above average, which means NWEA test scores in Spring 2018 were higher than the national average score



#### **School Culture & Climate**



This school is "Moderately Organized for Improvement" which means that the school has both strengths and weaknesses in their culture and climate. Results are based on student and teacher responses to the My Voice, My School 5Essentials survey. For more information on this survey and additional measures of school culture and climate visit https://www.5-essentials.org/cps/5e/2018/.



### **Early Education Award**



This school's preschool program has earned a Gold Circle of Quality award from the statewide quality rating system, meeting and exceeding the highest quality of standards for early learning programs. For more information, visit excelerateillinois.com.

#### **Creative Schools**



This school is Excelling in the arts. It meets the goals and priorities outlined in the CPS Arts Education Plan, including Staffing & Instruction, Partnerships, Community & Culture, and Budget & Planning. To learn more, visit http://www.cpsarts.org/creative-schools-categories/.

## **Healthy Schools**



Students learn better at healthy schools! This school is working towards achieving Healthy CPS. Schools must earn four badges to become Healthy CPS. Learn more by visiting www.cps.edu/healthycps.

### Supportive Schools



This school has developed an action plan to support social and emotional learning (SEL). Leaders and staff have assessed their school climate, and they are beginning to adopt best practices to support SEL for all students.

### **School Stats**

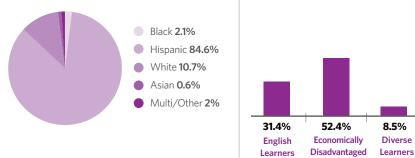
School Type: District - Traditional

Enrollment: 710

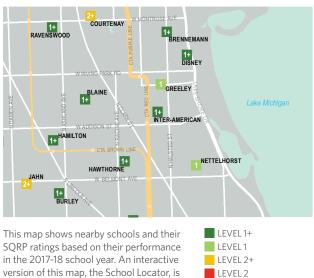
Grades Served: PK-8

ADA Accessibility Level: First Floor Usable

## **Demographics**



#### **Neighborhood Map**

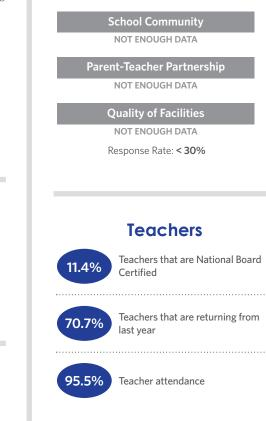


version of this map, the School Locator, is available at cps.edu/schools.

## **Parent Survey**

LEVEL 3

NOT ENOUGH DATA





2018

2017

2017

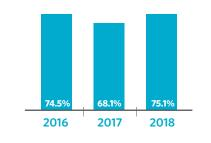
2018

2016

Attendance

Grades 3-8 On Track The percent of students in grades 3-8 who have an

attendance rate of 95% or greater and earned a C or higher in reading and math



English Learners			
The percent of students meeting annual growth targets			
N/A	N/A		
2017	2018		

**Suspension Practices** The percent of students who received one or more out-of-school suspensions

