

# 2018 School Progress Report

### Frank W Gunsaulus Elementary Scholastic Academy

4420 S Sacramento Ave Chicago, IL 60632 (773)535-7215 • http://gunsaulus.org/ • @ChiPubSchools

#### Level 1+ Level 1

Level 2+ Level 2

#### Level 3 Not Enough Data

#### School Quality Rating

This school received a Level 1+ rating based on the CPS School Quality Rating Policy (SQRP). More information about what this rating means and how it is calculated is available at cps.edu/sqrp.

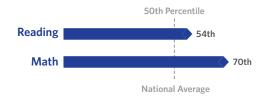
#### Accountability Status: Good Standing

This school is in Good Standing, based on this and last year's SQRP ratings. This means that the Local School Council (LSC) will oversee this school's funding allocations and Continuous Improvement Work Plan (CIWP). More information is available at cps.edu/LSC

#### **Student Growth**



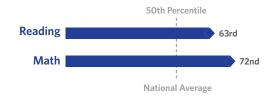
Student Growth at this school was above average, which means the change in NWEA test scores between Spring 2017 and Spring 2018 was greater at this school than at other schools nationally with the same pretest score.



#### Student Attainment



Student Attainment at this school was above average, which means NWEA test scores in Spring 2018 were higher than the national average score



#### **School Culture & Climate**



This school is "Well-Organized for Improvement" which means that the school has a very strong culture and climate, suggesting the school is set up for success. Results are based on student and teacher responses to the My Voice, My School 5Essentials survey. For more information on this survey and additional measures of school culture and climate, visit https://www.5-essentials.org/cps/5e/2018/.



**Teacher Participation Rate:** 

91.1%

**Student Participation Rate:** 99.6%

## **Early Education Award**



of Quality award from the statewide quality rating system, meeting and exceeding the highest quality of standards for early learning programs. For more information, visit excelerateillinois.com.

# This school's preschool program has earned a Gold Circle



**Healthy Schools** 

Students learn better at healthy schools! This school is working towards achieving Healthy CPS. Schools must earn four badges to become Healthy CPS. Learn more by visiting www.cps.edu/healthycps.

### **Creative Schools**











This school is Excelling in the arts. It meets the goals and priorities outlined in the CPS Arts Education Plan, including Staffing & Instruction, Partnerships, Community & Culture, and Budget & Planning. To learn more, visit http:// www.cpsarts.org/creative-schools-categories/.

## Supportive Schools



This school has strong commitment and robust systems to support social and emotional learning (SEL). Documents, observations, and interviews demonstrate that SEL is a core part of students' experience and the learning environment meets CPS School Climate Standards.

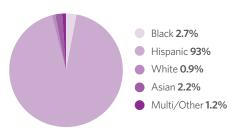
#### **School Stats**

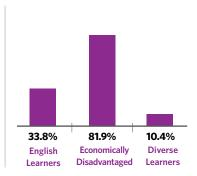
**School Type:** District - Traditional

**Grades Served: PK-8 Enrollment: 810** 

ADA Accessibility Level: Inaccessible

### **Demographics**





### **Neighborhood Map**



This map shows nearby schools and their SQRP ratings based on their performance in the 2017-18 school year. An interactive version of this map, the School Locator, is available at cps.edu/schools.

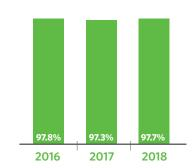
LEVEL 1+ LEVEL 1

LEVEL 2+

LEVEL 2 LEVEL 3

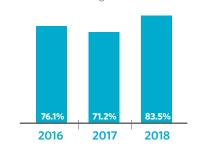
NOT ENOUGH DATA

#### **Attendance**



# **Grades 3-8 On Track**

The percent of students in grades 3-8 who have an attendance rate of 95% or greater and earned a C or higher in reading and math



### **English Learners**

The percent of students meeting annual growth targets



0%

2018

2018 2017

**Suspension Practices** 

The percent of students who received one

or more out-of-school suspensions

# **Teachers**

**Parent Survey** 

NEUTRAL

**Parent-Teacher Partnership** STRONG

NEUTRAL

Response Rate: > 75%

Teachers that are National Board 1.9% Certified

Teachers that are returning from 82.6% last year

97.4% Teacher attendance

#### **School Connectedness**

Students' reported sense of membership in the school community on the 5Essentials survey





2017

2018

### **Classroom Rigor**

Students' perception of rigor in the classroom





2017

2018

0.1%

2017