

# 2018 School Progress Report

### **Scott Joplin Elementary School**

7931 S Honore St Chicago, IL 60620 (773)535-3425 • http://www.scottjoplinschool.org • @ChiPubSchools

Level 1+
Level 1
Level 2+
Level 2
Level 3
Not Enough Data

### **School Quality Rating**

This school received a Level 1 rating based on the CPS School Quality Rating Policy (SQRP). More information about what this rating means and how it is calculated is available at cps.edu/sqrp.

### Accountability Status: Good Standing

This school is in Good Standing, based on this and last year's SQRP ratings. This means that the Local School Council (LSC) will oversee this school's funding allocations and Continuous Improvement Work Plan (CIWP). More information is available at cps.edu/LSC

### **Student Growth**

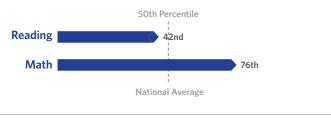


Student Growth at this school was above average, which means the change in NWEA test scores between Spring 2017 and Spring 2018 was greater at this school than at other schools nationally with the same pretest score.

### **Student Attainment**



Student Attainment at this school was below average, which means NWEA test scores in Spring 2018 were lower than the national average score





### School Culture & Climate



This school is "Well-Organized for Improvement" which means that the school has a very strong culture and climate, suggesting the school is set up for success. Results are based on student and teacher responses to the My Voice, My School 5Essentials survey. For more information on this survey and additional measures of school culture and climate, visit https://www.5-essentials.org/cps/5e/2018/.



### **Early Education Award**



This school's preschool program has earned a Gold Circle of Quality award from the statewide quality rating system, meeting and exceeding the highest quality of standards for early learning programs. For more information, visit excelerateillinois.com.

### **Creative Schools**



This school is Strong in the arts. It nearly meets the goals and priorities outlined in the CPS Arts Education Plan, including Staffing & Instruction, Partnerships, Community & Culture, and Budget & Planning. To learn more, visit http://www.cpsarts.org/creative-schools-categories/.

### **Healthy Schools**



Students learn better at healthy schools! This school is working towards achieving Healthy CPS. Schools must earn four badges to become Healthy CPS. Learn more by visiting www.cps.edu/healthycps.

### **Supportive Schools**



This school has not submitted an action plan to support school climate and social & emotional learning (SEL).


### **School Stats**

School Type: District - Traditional

Enrollment: 411

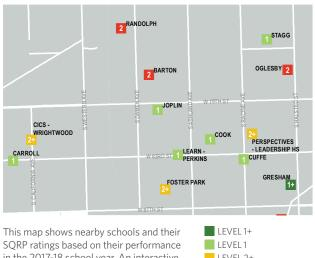
ADA Accessibility Level: Inaccessible

### Demographics



Grades Served: PK-8

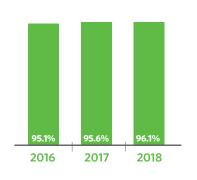
### **Neighborhood Map**



SQRP ratings based on their performance in the 2017-18 school year. An interactive version of this map, the School Locator, is available at cps.edu/schools.

### LEVEL 1+ LEVEL 1 LEVEL 2+ LEVEL 2 LEVEL 3 NOT ENOUGH DATA

### Attendance

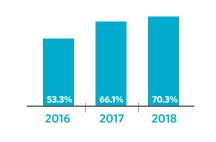


# School ConnectednessStudents' reported sense of membership<br/>beschild surveyStatents' perception of rigor in<br/>the classroom



## Grades 3-8 On Track

The percent of students in grades 3-8 who have an attendance rate of 95% or greater and earned a C or higher in reading and math



### English Learners The percent of students meeting annual growth targets N/A 2017 N/A 2018

Suspension Practices The percent of students who received one or more out-of-school suspensions



### Parent Survey

