

# 2017 School Progress Report

# Pathways in Education- Ashburn

3284 W 87th St Chicago, IL 60652

(773)434-6300 • http://www.il.pathwaysineducation.org • @ChiPubSchools



#### **School Quality Rating**

This school received a Level 2 rating based on the CPS School Quality Rating Policy (SQRP). More information about what this rating means and how it is calculated is available at cps.edu/sqrp.

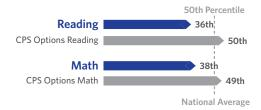
#### **Accountability Status: Not Applicable**

This school does not receive an official accountability status because its performance measures are determined by its contract with the Chicago Board of Education.

#### **Student Growth**



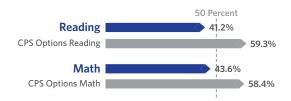
Student Growth measures the change in STAR test scores between two points in time: either fall to spring, winter to spring, or fall to winter depending on available test scores. The growth at this school is below average, which means the students at this school generally showed less growth than students nationally with the same pretest scores.



# **Students Making Growth Targets**



Students Making Growth Targets is the percent of students who reached the 40th percentile growth on STAR. This school has a low number students reaching this level of growth.



#### **School Culture & Climate**



This school is "Organized for Improvement" which means that the school has a strong culture and climate with only a few areas for improvement. Results are based on student and teacher responses to the My Voice, My School 5Essentials survey. For more information on this survey and additional measures of school culture and climate visit cps.5-essentials. org.



**Teacher Participation Rate:** 

99.9%

**Student Participation Rate:** 

65.2%

# **Creative Schools**











This school is Emerging in the arts. It rarely meets the goals and priorities outlined in the CPS Arts Education Plan including Staffing & Instruction, Partnerships, Community & Culture, and Budget & Planning. To learn more, visit cpsarts.org/creative-schools-certification.

# **Supportive Schools**



This school has not submitted an action plan to support school climate and social & emotional learning (SEL).

## **Early College and Career Programs**

Early College and Career Programs allow students to earn college credit or career credentials while still in high school.











This school has no Early College and Career Programs at this time.

## **Healthy Schools**



Students learn better at healthy schools! This school is working towards achieving Healthy CPS. Schools must earn four badges to become Healthy CPS. Learn more by visiting www.cps.edu/healthycps.

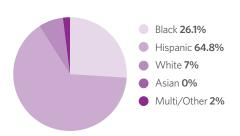
### **School Stats**

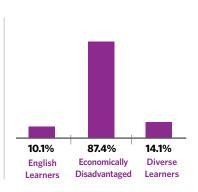
School Type: ALOP - Options

**Enrollment:** 199 **Grades Served:** 9-12

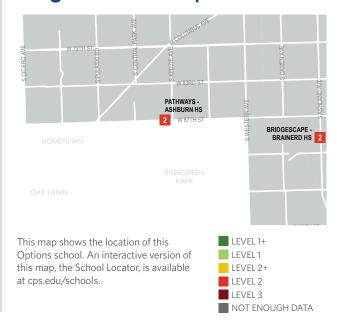
ADA Accessibility Level: Unknown

# **Demographics**

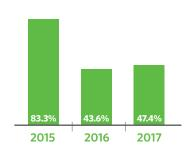




## **Neighborhood Map**



#### **Attendance**



#### **Growth in Attendance**

The percent of students with at least 90% attendance or have improved by at least 3 percentage points





2016

2017

# **Suspension Practices**

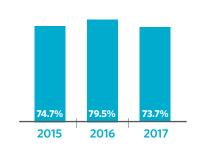
The percent of students who received one or more out-of-school suspensions





#### **Stabilization Rate**

The percent of students who remain enrolled, completed the program, graduated or transferred



# Students Passing All of Their Classes



98.1%

2016

2017

#### **One-Year Graduation Rate**



74.7%

2016

2017

## **Parent Survey**

#### **School Community**

NOT ENOUGH DATA

#### Parent-Teacher Partnership

NOT ENOUGH DATA

#### **Quality of Facilities**

NOT ENOUGH DATA

Response Rate: < 30%

#### **Teachers**



Teachers that are National Board Certified



Teachers that are returning from last year



Teacher attendance

