

# 2017 School Progress Report

## Infinity Math Science and Technology High School

3120 S Kostner Ave Chicago, IL 60623 (773)535-4225 • http://imst.lvlhs.org • @ChiPubSchools

Level 1+
Level 1
Level 2+
Level 2
Level 3
Not Enough Data

#### School Quality Rating

This school received a Level 1+ rating based on the CPS School Quality Rating Policy (SQRP). More information about what this rating means and how it is calculated is available at cps.edu/sqrp.

#### Accountability Status: Good Standing

This school is in Good Standing, based on this and last year's SQRP ratings. This means that the Local School Council (LSC) will oversee this school's funding allocations and Continuous Improvement Work Plan (CIWP). More information is available at cps.edu/LSC

50th Percentile

91st

81st

86th

## **Student Growth**

**Student Attainment** 



Student Growth at this school was above average, which means that students' actual 2017 PSAT and SAT composite scores were higher than their expected PSAT and SAT composite scores.

means around half of students met college readiness

benchmarks on their grade-appropriate PSAT or SAT



Average PSAT9 Growth

Average PSAT10 Growth

Average SAT Growth

## School Culture & Climate

assessment in Spring 2017.



This school is "Well-Organized for Improvement" which means that the school has a very strong culture and climate, suggesting the school is set up for success. Results are based on student and teacher responses to the My Voice, My School 5Essentials survey. For more information on this survey and additional measures of school culture and climate, visit cps.5-essentials.org.



#### **Creative Schools**



This school is Excelling in the arts. It meets the goals and priorities outlined in the CPS Arts Education Plan, including Staffing & Instruction, Partnerships, Community & Culture, and Budget & Planning. To learn more, visit cpsarts. org/creative-schools-certification.

#### **Supportive Schools**



This school has developed an action plan to support social and emotional learning (SEL). Leaders and staff have assessed their school climate, and they are beginning to adopt best practices to support SEL for all students.

## Early College and Career Programs

Early College and Career Programs allow students to earn college credit or career credentials while still in high school.



## **Healthy Schools**



Students learn better at healthy schools! This school is working towards achieving Healthy CPS. Schools must earn four badges to become Healthy CPS. Learn more by visiting www.cps.edu/healthycps.

2017 School Progress Report

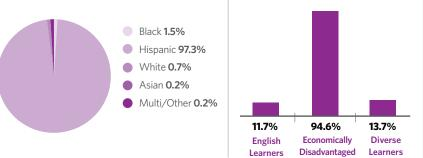
## **School Stats**

School Type: District - Traditional

Enrollment: 409

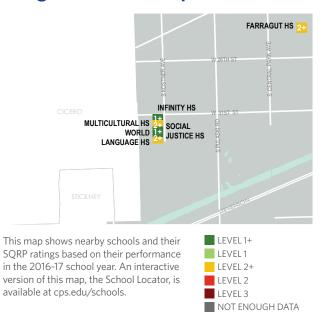
ADA Accessibility Level: Usable

## Demographics



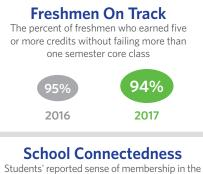
Grades Served: 9-12

#### **Neighborhood Map**



Attendance





school community on the 5Essentials survey



#### Suspension Practices

The percent of students who received one or more out-of-school suspensions



**Graduation Rate** 



College Enrollment of Graduates

 58.5%
 66%

 2016
 2017

#### Early College and Career Credential Attainment

60.6% 2016	<b>57.7%</b> 2017
One-Vear D	ropout Rate

#### One-Year Dropout Rate

1% **1.2%** 2016 2017

