

2017 School Progress Report

Bronzeville Scholastic Academy High School

4934 S Wabash Ave Chicago, IL 60615 (773)535-1150 • cps.edu/schools • @ChiPubSchools

Level 1+ Level 2 Level 2 Level 3 Not Enough Data

School Quality Rating

This school received a Level 2 rating based on the CPS School Quality Rating Policy (SQRP). More information about what this rating means and how it is calculated is available at cps.edu/sqrp.

Accountability Status: Provisional Support

This school is in Provisional Support, based on this and last year's SQRP ratings. This means that the district may oversee this school's curriculum, student services, staff development, or budget. More information is available at cps.edu/LSC

Student Growth



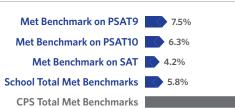
Student Growth at this school was below average, which means that students' actual 2017 PSAT and SAT composite scores were lower than their expected PSAT and SAT composite scores.



Student Attainment



Student Attainment at this school was far below expectations, which means few students met college readiness benchmarks on their grade-appropriate PSAT or SAT assessment in Spring 2017.



School Culture & Climate



This school is "Not Yet Organized for Improvement" which means there are several weaknesses with the school's culture and climate, suggesting that the school is not set up for success. Results are based on student and teacher responses to the My Voice, My School 5Essentials survey. For more information on this survey and additional measures of school culture and climate visit cps.5-essentials.org.



Teacher Participation Rate: 64.3%

Student Participation Rate: 81%

Creative Schools



This school is Emerging in the arts. It rarely meets the goals and priorities outlined in the CPS Arts Education Plan including Staffing & Instruction, Partnerships, Community & Culture, and Budget & Planning. To learn more, visit cpsarts.org/creative-schools-certification.

Supportive Schools



This school has not submitted an action plan to support school climate and social & emotional learning (SEL).

Early College and Career Programs

Early College and Career Programs allow students to earn college credit or career credentials while still in high school.











Healthy Schools



Students learn better at healthy schools! This school is working towards achieving Healthy CPS. Schools must earn four badges to become Healthy CPS. Learn more by visiting www.cps.edu/healthycps.

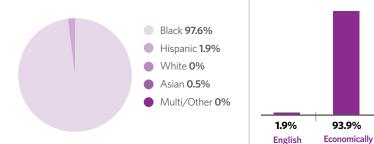
School Stats

School Type: District - Traditional

Enrollment: 376 **Grades Served:** 9-12

ADA Accessibility Level: First Floor Usable

Demographics



Neighborhood Map



This map shows nearby schools and their SQRP ratings based on their performance in the 2016-17 school year. An interactive version of this map, the School Locator, is available at cps.edu/schools.

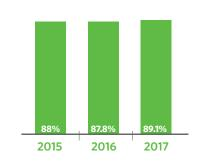
LEVEL 1

LEVEL 1

LEVEL 2

NOT ENOUGH DATA

Attendance



Freshmen On Track

The percent of freshmen who earned five or more credits without failing more than one semester core class

96.4%

83.9%

2016

2017

School Connectedness

Students' reported sense of membership in the school community on the 5Essentials survey



WEAK

2016

2017

Suspension Practices

The percent of students who received one or more out-of-school suspensions



27.8%

Graduation Rate

Disadvantaged

Learners

15.4%

Diverse

Learners



College Enrollment of Graduates

65.5%

53.7%

2016

2017

Early College and Career Credential Attainment

19.8%

6.2%

2016

2017

One-Year Dropout Rate

1.9%

1.4%

2016

2017

Parent Survey

School Community

NEUTRAL

Parent-Teacher Partnership

NEUTRAL

Quality of Facilities

WEAK

Response Rate: 31%

Teachers

Teachers that are National Board Certified

Teachers that are returning from last year

89.8% Teacher attendance

