

Michele Clark Academic Prep Magnet High School

5101 W Harrison St Chicago, IL 60644 (773)534-6250 • http://www.micheleclark.org • @ChiPubSchools

	Level 1+ Level 1
	Level 2+
	Level 2
	Level 3
Ó	Not Enough Data

School Quality Rating

This school received a Level 2+ rating based on the CPS School Quality Rating Policy (SQRP). More information about what this rating means and how it is calculated is available at cps.edu/sqrp.

Accountability Status: Good Standing

This school is in Good Standing, based on this and last year's SQRP ratings. This means that the Local School Council (LSC) will oversee this school's funding allocations and Continuous Improvement Work Plan (CIWP). More information is available at cps.edu/LSC





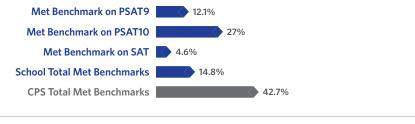
Student Growth at this school was below average, which means that students' actual 2017 PSAT and SAT composite scores were lower than their expected PSAT and SAT composite scores.



Student Attainment



Student Attainment at this school was far below expectations, which means few students met college readiness benchmarks on their grade-appropriate PSAT or SAT assessment in Spring 2017.



School Culture & Climate



This school is "Organized for Improvement" which means that the school has a strong culture and climate with only a few areas for improvement. Results are based on student and teacher responses to the My Voice, My School 5Essentials survey. For more information on this survey and additional measures of school culture and climate visit cps.5-essentials. org.



Creative Schools



This school is Developing in the arts. It occasionally meets the goals and priorities of the CPS Arts Education Plan including Staffing & Instruction, Partnerships, Community & Culture and Budget & Planning. To learn more, visit cpsarts.org/creative-schools-certification.

Supportive Schools



This school has not submitted an action plan to support school climate and social & emotional learning (SEL).

Early College and Career Programs

Early College and Career Programs allow students to earn college credit or career credentials while still in high school.



Healthy Schools



Students learn better at healthy schools! This school is working towards achieving Healthy CPS. Schools must earn four badges to become Healthy CPS. Learn more by visiting www.cps.edu/healthycps.

2017 School Progress Report

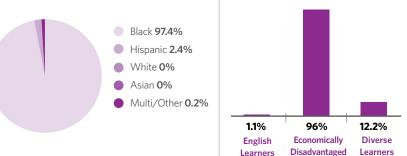
School Stats

School Type: District - Traditional

Enrollment: 548

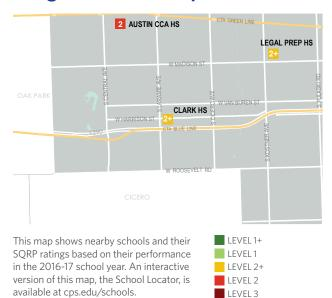
ADA Accessibility Level: Usable

Demographics



Grades Served: 9-12

Neighborhood Map



Attendance



Freshmen On Track The percent of freshmen who earned five or more credits without failing more than one semester core class



School Connectedness Students' reported sense of membership in the

school community on the 5Essentials survey



Suspension Practices

The percent of students who received one or more out-of-school suspensions



Graduation Rate



College Enrollment of Graduates

54.1%	57.1%
2016	2017

Early College and Career Credential Attainment

7.9%	30.5%
2016	2017

One-Year Dropout Rate

1.4% **1.6%** 2016 **2017**

Parent	Survey
--------	--------

NOT ENOUGH DATA



Teacher attendance

89.2%