

2017 School Progress Report

Chicago High School for Agricultural Sciences

3857 W 111th St Chicago, IL 60655 (773)535-2500 • http://www.chicagoagr.org • @ChiPubSchools

Level 1+ Level 1 Level 2+

Not Enough Data

Level 2

Level 3

School Quality Rating

This school received a Level 1+ rating based on the CPS School Quality Rating Policy (SQRP). More information about what this rating means and how it is calculated is available at cps.edu/sqrp.


Accountability Status: Good Standing

This school is in Good Standing, based on this and last year's SQRP ratings. This means that the Local School Council (LSC) will oversee this school's funding allocations and Continuous Improvement Work Plan (CIWP). More information is available at cps.edu/LSC

Student Growth



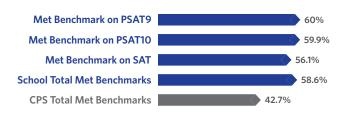
Student Growth at this school was average, which means that students' actual 2017 PSAT and SAT composite scores were close to their expected PSAT and SAT composite scores.



Student Attainment



Student Attainment at this school met expectations, which means around half of students met college readiness benchmarks on their grade-appropriate PSAT or SAT assessment in Spring 2017.



School Culture & Climate



This school is "Well-Organized for Improvement" which means that the school has a very strong culture and climate, suggesting the school is set up for success. Results are based on student and teacher responses to the My Voice, My School 5Essentials survey. For more information on this survey and additional measures of school culture and climate, visit cps.5-essentials.org.



Teacher Participation Rate: 72.9%

Student Participation Rate: 91.1%

Creative Schools



This school is Strong in the arts. It nearly meets the goals and priorities outlined in the CPS Arts Education Plan, including Staffing & Instruction, Partnerships, Community & Culture, and Budget & Planning. To learn more, visit cpsarts.org/creative-schools-certification.

Supportive Schools



This school has not submitted an action plan to support school climate and social & emotional learning (SEL).

Early College and Career Programs

Early College and Career Programs allow students to earn college credit or career credentials while still in high school.











Healthy Schools



Students learn better at healthy schools! This school is working towards achieving Healthy CPS. Schools must earn four badges to become Healthy CPS. Learn more by visiting www.cps.edu/healthycps.

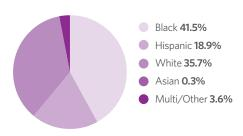
School Stats

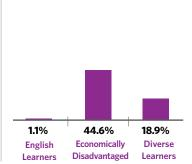
School Type: District - Traditional

Grades Served: 9-12 Enrollment: 720

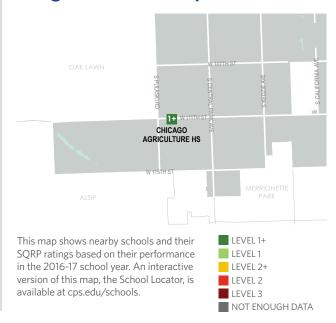
ADA Accessibility Level: Usable

Demographics

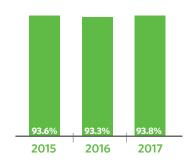




Neighborhood Map



Attendance



Freshmen On Track

The percent of freshmen who earned five or more credits without failing more than one semester core class

2016

2017

School Connectedness

Students' reported sense of membership in the school community on the 5Essentials survey



STRONG

2016

2017

Suspension Practices

The percent of students who received one or more out-of-school suspensions



Graduation Rate



College Enrollment of Graduates

2016

2017

Early College and Career Credential Attainment

59.6%

2016

2017

One-Year Dropout Rate

0.6%

2016

2017

Parent Survey

STRONG

NEUTRAL

Quality of Facilities

STRONG

Response Rate: 44%

Teachers

11.4%

Teachers that are National Board Certified

88.4%

Teachers that are returning from last year

89.4%

Teacher attendance

