

# 2017 School Progress Report

### **Gage Park High School**

5630 S Rockwell St Chicago, IL 60629 (773)535-9230 • http://www.gageparkhs.org • @ChiPubSchools

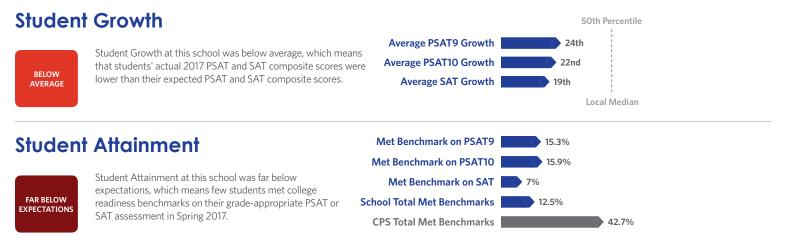
Level 1+ Level 1
Level 2+
Level 2
Level 3
Not Enough Data

#### **School Quality Rating**

This school received a Level 2+ rating based on the CPS School Quality Rating Policy (SQRP). More information about what this rating means and how it is calculated is available at cps.edu/sqrp.

### Accountability Status: Provisional Support

This school is in Provisional Support, based on this and last year's SQRP ratings. This means that the district may oversee this school's curriculum, student services, staff development, or budget. More information is available at cps.edu/ LSC



### **School Culture & Climate**



This school is "Well-Organized for Improvement" which means that the school has a very strong culture and climate, suggesting the school is set up for success. Results are based on student and teacher responses to the My Voice, My School 5Essentials survey. For more information on this survey and additional measures of school culture and climate, visit cps.5-essentials.org.



### **Creative Schools**



This school is Strong in the arts. It nearly meets the goals and priorities outlined in the CPS Arts Education Plan, including Staffing & Instruction, Partnerships, Community & Culture, and Budget & Planning. To learn more, visit cpsarts.org/creative-schools-certification.

### **Supportive Schools**



This school has put in place systems and structures to support social and emotional learning (SEL). This may include SEL action plans, ongoing training for teachers and staff, partnerships with community organizations, time for SEL in the master schedule, and/ or targeted and intensive SEL services.

### **Early College and Career Programs**

Early College and Career Programs allow students to earn college credit or career credentials while still in high school.



## **Healthy Schools**



Students learn better at healthy schools! This school is working towards achieving Healthy CPS. Schools must earn four badges to become Healthy CPS. Learn more by visiting www.cps.edu/healthycps.

#### 2017 School Progress Report

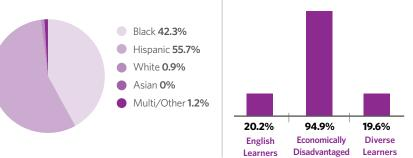
### **School Stats**

School Type: District - Traditional

Enrollment: 336

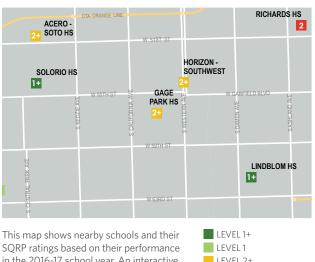
ADA Accessibility Level: Inaccessible

### **Demographics**



Grades Served: 9-12

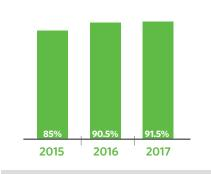
### **Neighborhood Map**



in the 2016-17 school year. An interactive version of this map, the School Locator, is available at cps.edu/schools.

LEVEL 2+ LEVEL 2 LEVEL 3 NOT ENOUGH DATA

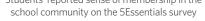
**Attendance** 



#### Freshmen On Track The percent of freshmen who earned five or more credits without failing more than one semester core class 94%



School Connectedness Students' reported sense of membership in the





#### **Suspension Practices**







Class of Class of Class of 2015 2016 2017 4-year 5-year

> **College Enrollment of** Graduates

> > **47.4**% 21.8% 2016 2017

#### **Early College and Career Credential Attainment**



# **One-Year Dropout Rate**



#### **Parent Survey**

