

2017 School Progress Report

CICS - ChicagoQuest North

1443 N Ogden Ave Chicago, IL 60610

(773)565-2100 • http://www.chicagoguest.org • @ChiPubSchools



School Quality Rating

This school received a Level 2+ rating based on the CPS School Quality Rating Policy (SQRP). More information about what this rating means and how it is calculated is available at cps.edu/sqrp.

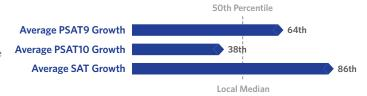
Accountability Status: Not Applicable

This school does not receive an official accountability status because its performance measures are determined by its contract with the Chicago Board of Education.

Student Growth



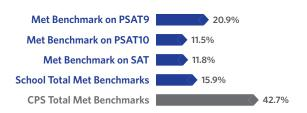
Student Growth at this school was average, which means that students' actual 2017 PSAT and SAT composite scores were close to their expected PSAT and SAT composite scores.



Student Attainment



Student Attainment at this school was far below expectations, which means few students met college readiness benchmarks on their grade-appropriate PSAT or SAT assessment in Spring 2017.



School Culture & Climate



This school is "Well-Organized for Improvement" which means that the school has a very strong culture and climate, suggesting the school is set up for success. Results are based on student and teacher responses to the My Voice, My School 5Essentials survey. For more information on this survey and additional measures of school culture and climate, visit cps.5-essentials.org.



career credentials while still in high school.

Early College and Career Programs

Early College and Career Programs allow students to earn college credit or

This school has no Early College and Career Programs at this time.

Teacher Participation Rate: 78.3%

Student Participation Rate:

55.8%

Creative Schools



This school is Developing in the arts. It occasionally meets the goals and priorities of the CPS Arts Education Plan including Staffing & Instruction, Partnerships, Community & Culture and Budget & Planning. To learn more, visit cpsarts.org/creative-schools-certification.

Healthy Schools

CONSTRUCTION LEARNING STATUS: NOT ACHIEVED

Students learn better at healthy schools! This school is working towards achieving Healthy CPS. Schools must earn four badges to become Healthy CPS. Learn more by visiting www.cps.edu/healthycps.

Supportive Schools



This school has not submitted an action plan to support school climate and social & emotional learning (SEL).

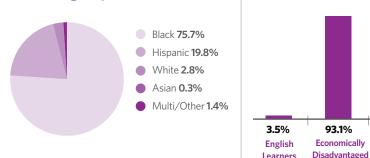
School Stats

School Type: Charter - Traditional

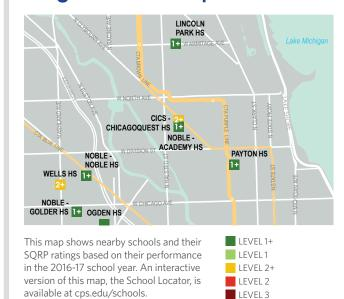
Grades Served: 9-12 **Enrollment: 288**

ADA Accessibility Level: Usable

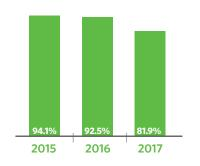
Demographics



Neighborhood Map



Attendance



Freshmen On Track

The percent of freshmen who earned five or more credits without failing more than one semester core class

2016

2017

School Connectedness

Students' reported sense of membership in the school community on the 5Essentials survey



STRONG

2016

2017

Suspension Practices

The percent of students who received one or more out-of-school suspensions



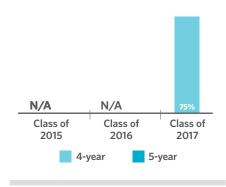
Graduation Rate

Learners

21.5%

Diverse

Learners



College Enrollment of Graduates



2017

Early College and Career Credential Attainment

16.7% 2017

2016

One-Year Dropout Rate

4.6%

2016

2017

Parent Survey

NOT ENOUGH DATA

School Community

NOT ENOUGH DATA

Parent-Teacher Partnership

NOT ENOUGH DATA

Quality of Facilities

NOT ENOUGH DATA

Response Rate: < 30%

Teachers

Teachers that are National Board N/A Certified

Teachers that are returning from N/A last year

N/A Teacher attendance

