

Urban Prep Academy for Young Men - Bronzeville

521 E 35th St Chicago, IL 60616 (773)624-3444 • http://www.urbanprep.org • @ChiPubSchools

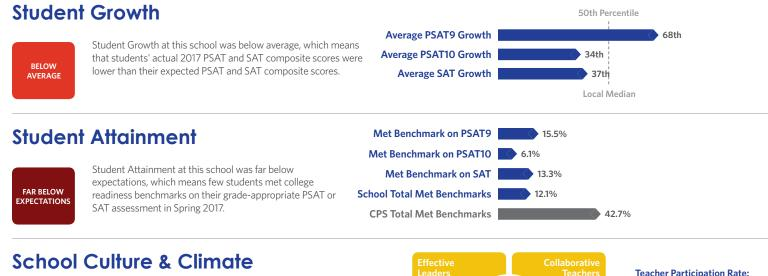


School Quality Rating

This school received a Level 2 rating based on the CPS School Quality Rating Policy (SQRP). More information about what this rating means and how it is calculated is available at cps.edu/sqrp.

Accountability Status: Not Applicable

This school does not receive an official accountability status because its performance measures are determined by its contract with the Chicago Board of Education.





This school is "Moderately Organized for Improvement" which means that the school has both strengths and weaknesses in their culture and climate. Results are based on student and teacher responses to the My Voice, My School 5Essentials survey. For more information on this survey and additional measures of school culture and climate visit cps.5essentials.org



Creative Schools



This school has an arts designation of Incomplete Data, and may or may not meet the goals and priorities of the CPS Arts Education Plan, but the school has insufficient data available to complete an assessment. To learn more, visit cpsarts.org/creative-schools-certification.

Supportive Schools



This school has not submitted an action plan to support school climate and social & emotional learning (SEL).

Early College and Career Programs

Early College and Career Programs allow students to earn college credit or career credentials while still in high school.



This school has no Early College and Career Programs at this time.

Healthy Schools



Students learn better at healthy schools! This school is working towards achieving Healthy CPS. Schools must earn four badges to become Healthy CPS. Learn more by visiting www.cps.edu/healthycps.

2017 School Progress Report


School Stats

School Type: Charter - Traditional

Enrollment: 365

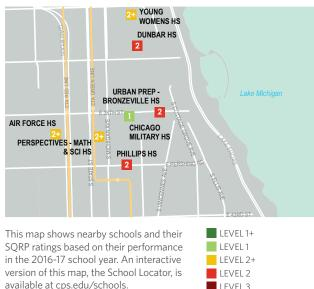
ADA Accessibility Level: Inaccessible

Demographics

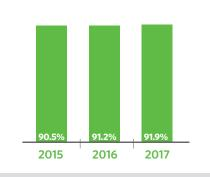


Grades Served: 9-12

Neighborhood Map



Attendance

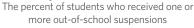




School Connectedness Students' reported sense of membership in the



Suspension Practices





Graduation Rate



College Enrollment of Graduates



Early College and Career Credential Attainment

20.2%	19.7%
2016	2017
One-Year Dropout Rate	

.5%

2017

LEVEL 3 NOT ENOUGH DATA

Parent Survey



2016