

2017 School Progress Report

Noble - Rauner College Prep

1337 W Ohio St Chicago, IL 60642

(312)226-5345 • http://raunercollegeprep.noblenetwork.org • @ChiPubSchools

Level 1+ Level 1

Level 2+ Level 2

Not Enough Data

School Quality Rating

This school received a Level 1+ rating based on the CPS School Quality Rating Policy (SQRP). More information about what this rating means and how it is calculated is available at cps.edu/sqrp.

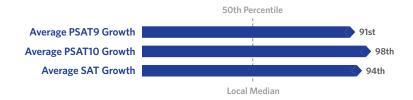
Accountability Status: Not Applicable

This school does not receive an official accountability status because its performance measures are determined by its contract with the Chicago Board of Education.

Student Growth



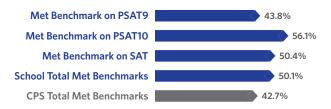
Student Growth at this school was far above average, which means that students' actual 2017 PSAT and SAT composite scores were much higher than their expected PSAT and SAT composite scores.



Student Attainment



Student Attainment at this school met expectations, which means around half of students met college readiness benchmarks on their grade-appropriate PSAT or SAT assessment in Spring 2017.



School Culture & Climate



This school is "Well-Organized for Improvement" which means that the school has a very strong culture and climate, suggesting the school is set up for success. Results are based on student and teacher responses to the My Voice, My School 5Essentials survey. For more information on this survey and additional measures of school culture and climate, visit cps.5-essentials.org.



Teacher Participation Rate: 88.9%

Student Participation Rate: 66%

Creative Schools

Supportive Schools



This school is Strong in the arts. It nearly meets the goals and priorities outlined in the CPS Arts Education Plan, including Staffing & Instruction, Partnerships, Community & Culture, and Budget & Planning. To learn more, visit cpsarts.org/creative-schools-certification.

Healthy Schools



This school has not submitted an action plan to support school climate and social & emotional learning (SEL).





Early College and Career Programs

Early College and Career Programs allow students to earn college credit or



This school has no Early College and Career Programs at this time.



Students learn better at healthy schools! This school is working towards achieving Healthy CPS. Schools must earn four badges to become Healthy CPS. Learn more by visiting www.cps.edu/healthycps.

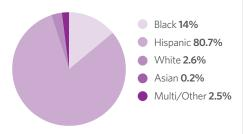
School Stats

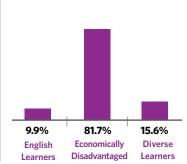
School Type: Charter - Traditional

Enrollment: 649 **Grades Served:** 9-12

ADA Accessibility Level: Unknown

Demographics





Neighborhood Map



This map shows nearby schools and their SQRP ratings based on their performance in the 2016-17 school year. An interactive version of this map, the School Locator, is available at cps.edu/schools.

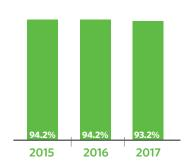
LEVEL 2

LEVEL 3

NOT ENOUGH DATA

LEVEL 2+

Attendance



Freshmen On Track

The percent of freshmen who earned five or more credits without failing more than one semester core class

86%

81.5%

2016

2017

School Connectedness

Students' reported sense of membership in the school community on the 5Essentials survey





2016

2017

Suspension Practices

The percent of students who received one or more out-of-school suspensions



N/A 2017

Graduation Rate



College Enrollment of Graduates

77.2%

85.5%

2016

2017

Early College and Career Credential Attainment

30.5%

39.4%

2016

2017

One-Year Dropout Rate

2%

2.1%

2016

2017

Parent Survey

School Community

NOT ENOUGH DATA

Parent-Teacher Partnership

NOT ENOUGH DATA

Quality of Facilities

NOT ENOUGH DATA

Response Rate: < 30%

Teachers

N/A Teachers that are National Board Certified

Teachers that are returning from

N/A last year

N/A Teacher attendance

