

2017 School Progress Report

Noble - Noble College Prep

1010 N Noble St Chicago, IL 60642-4011 (773)862-1449 • http://noblestreet.noblenetwork.org • @ChiPubSchools

Level 1+
Level 1
Level 2+
Level 2
Level 3
Not Enough Data

School Quality Rating

This school received a Level 1+ rating based on the CPS School Quality Rating Policy (SQRP). More information about what this rating means and how it is calculated is available at cps.edu/sqrp.

Accountability Status: Not Applicable

This school does not receive an official accountability status because its performance measures are determined by its contract with the Chicago Board of Education.

50th Percentile

42.7%

Student Growth



Student Growth at this school was far above average, which means that students' actual 2017 PSAT and SAT composite scores were much higher than their expected PSAT and SAT composite scores.

Student Attainment

ABOVE EXPECTATIONS Student Attainment at this school was above expectations, which means most students met college readiness benchmarks on their grade-appropriate PSAT or SAT assessment in Spring 2017.



School Culture & Climate



This school is "Well-Organized for Improvement" which means that the school has a very strong culture and climate, suggesting the school is set up for success. Results are based on student and teacher responses to the My Voice, My School 5Essentials survey. For more information on this survey and additional measures of school culture and climate, visit cps.5-essentials.org.



Creative Schools



This school is Excelling in the arts. It meets the goals and priorities outlined in the CPS Arts Education Plan, including Staffing & Instruction, Partnerships, Community & Culture, and Budget & Planning. To learn more, visit cpsarts. org/creative-schools-certification.

Supportive Schools



This school has not submitted an action plan to support school climate and social & emotional learning (SEL).

Early College and Career Programs

Early College and Career Programs allow students to earn college credit or career credentials while still in high school.



This school has no Early College and Career Programs at this time.

Healthy Schools

CPS Total Met Benchmarks



Students learn better at healthy schools! This school is working towards achieving Healthy CPS. Schools must earn four badges to become Healthy CPS. Learn more by visiting www.cps.edu/healthycps.

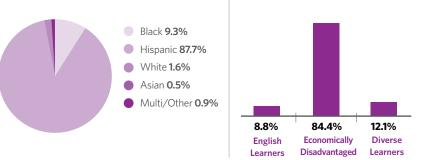
School Stats

School Type: Charter - Traditional

Enrollment: 636

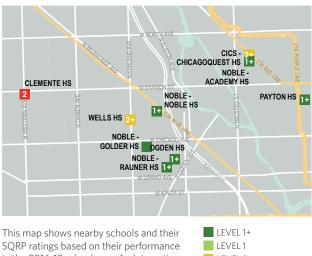
ADA Accessibility Level: Unknown

Demographics



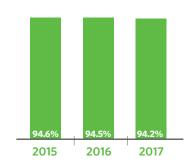
Grades Served: 9-12

Neighborhood Map



SQRP ratings based on their performance in the 2016-17 school year. An interactive version of this map, the School Locator, is available at cps.edu/schools. LEVEL 1+ LEVEL 1 LEVEL 2+ LEVEL 2 LEVEL 3 NOT ENOUGH DATA

Attendance





School Connectedness Students' reported sense of membership in the



2017



2016

The percent of students who received one or more out-of-school suspensions



Graduation Rate



College Enrollment of Graduates

 84.7%
 87.7%

 2016
 2017

Early College and Career Credential Attainment

25.4%	45.8%
2016	2017
One-Year Di	ropout Rate

1.1%

2017

N/A Teachers that are National Board Certified N/A Teachers that are returning from last year

Parent Survey

School Community

Parent-Teacher Partnership

Quality of Facilities

Response Rate: < 30%

2016