

2017 School Progress Report

Edison Park Elementary School

6220 N Olcott Ave Chicago, IL 60631

(773)534-0960 • http://www.edisonparkelementary.org • @ChiPubSchools

Level 1+ Level 1

Level 2+ Level 2

Level 3 Not Enough Data

School Quality Rating

This school received a Level 1+ rating based on the CPS School Quality Rating Policy (SQRP). More information about what this rating means and how it is calculated is available at cps.edu/sqrp.

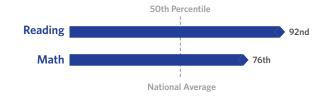
Accountability Status: Good Standing

This school is in Good Standing, based on this and last year's SQRP ratings. This means that the Local School Council (LSC) will oversee this school's funding allocations and Continuous Improvement Work Plan (CIWP). More information is available at cps.edu/LSC

Student Growth



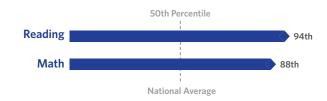
Student Growth at this school was far above average, which means the change in NWEA test scores between Spring 2016 and Spring 2017 was much greater at this school than at other schools nationally with the same pretest score.



Student Attainment



Student Attainment at this school was far above average, which means NWEA test scores in Spring 2017 were much higher than the national average score



School Culture & Climate



This school is "Organized for Improvement" which means that the school has a strong culture and climate with only a few areas for improvement. Results are based on student and teacher responses to the My Voice, My School 5Essentials survey. For more information on this survey and additional measures of school culture and climate visit cps.5-essentials.



Teacher Participation Rate: 89.4%

Student Participation Rate: 99.4%

Early Education Award



This school's preschool program has earned a Gold Circle for early learning programs. For more information, visit excelerateillinois.com.

of Quality award from the statewide quality rating system, meeting and exceeding the highest quality of standards



Healthy Schools

Students learn better at healthy schools! This school is working towards achieving Healthy CPS. Schools must earn four badges to become Healthy CPS. Learn more by visiting www.cps.edu/healthycps.

Creative Schools











This school is Excelling in the arts. It meets the goals and priorities outlined in the CPS Arts Education Plan, including Staffing & Instruction, Partnerships, Community & Culture, and Budget & Planning. To learn more, visit cpsarts. org/creative-schools-certification.

Supportive Schools



This school has developed an action plan to support social and emotional learning (SEL). Leaders and staff have assessed their school climate, and they are beginning to adopt best practices to support SEL for all students.

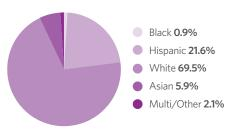
School Stats

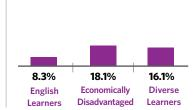
School Type: District - Traditional

Grades Served: PK-8 Enrollment: 564

ADA Accessibility Level: Usable

Demographics





Neighborhood Map



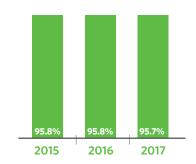
This map shows nearby schools and their SQRP ratings based on their performance in the 2016-17 school year. An interactive version of this map, the School Locator, is available at cps.edu/schools.

LEVEL 2+ LEVEL 2

LEVEL 3 NOT ENOUGH DATA

LEVEL 1

Attendance



2015

Parent Survey

STRONG

STRONG

NEUTRAL

Response Rate: 60%

School Connectedness

Students' reported sense of membership in the school community on the 5Essentials survey





2016

2017

English Learners

2016

Grades 3-8 On Track

The percent of students in grades 3-8 who have an attendance rate of 95% or greater and earned a C or higher in reading and math

> The percent of students meeting annual growth targets





2017

2016

2017

Suspension Practices

The percent of students who received one or more out-of-school suspensions

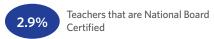


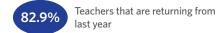


2016

2017

Teachers





91.3% Teacher attendance

Classroom Rigor

Students' perception of rigor in the classroom





2016

2017

