

# 2017 School Progress Report

### **Emiliano Zapata Elementary Academy**

2728 S Kostner Ave Chicago, IL 60623 (773)534-1390 • cps.edu/schools • @ChiPubSchools

#### Level 1+

Level 1 Level 2+

Level 2 Level 3

Not Enough Data

#### **School Quality Rating**

This school received a Level 1+ rating based on the CPS School Quality Rating Policy (SQRP). More information about what this rating means and how it is calculated is available at cps.edu/sqrp.

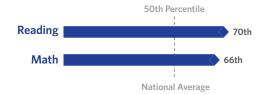
#### **Accountability Status: Good Standing**

This school is in Good Standing, based on this and last year's SQRP ratings. This means that the Local School Council (LSC) will oversee this school's funding allocations and Continuous Improvement Work Plan (CIWP). More information is available at cps.edu/LSC

#### **Student Growth**



Student Growth at this school was above average, which means the change in NWEA test scores between Spring 2016 and Spring 2017 was greater at this school than at other schools nationally with the same pretest score.



#### **Student Attainment**



Student Attainment at this school was above average, which means NWEA test scores in Spring 2017 were higher than the national average score



### **School Culture & Climate**



This school is "Well-Organized for Improvement" which means that the school has a very strong culture and climate, suggesting the school is set up for success. Results are based on student and teacher responses to the My Voice, My School 5Essentials survey. For more information on this survey and additional measures of school culture and climate, visit cps.5-essentials.org.



**Teacher Participation Rate:** 

75%

**Student Participation Rate:** 

85%

### **Early Education Award**



This school's preschool program has earned a Silver Circle of Quality award from the statewide quality rating system, meeting the quality of standards for early learning programs. For more information, visit excelerateillinois.com.

### **Creative Schools**



This school is Strong in the arts. It nearly meets the goals and priorities outlined in the CPS Arts Education Plan, including Staffing & Instruction, Partnerships, Community & Culture, and Budget & Planning. To learn more, visit cpsarts.org/creative-schools-certification.

### **Healthy Schools**



Students learn better at healthy schools! This school is working towards achieving Healthy CPS. Schools must earn four badges to become Healthy CPS. Learn more by visiting www.cps.edu/healthycps.

## **Supportive Schools**



This school has not submitted an action plan to support school climate and social & emotional learning (SEL).

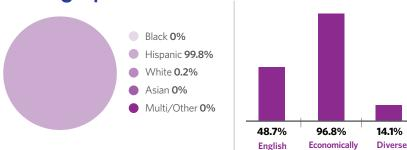
### **School Stats**

**School Type:** District - Traditional

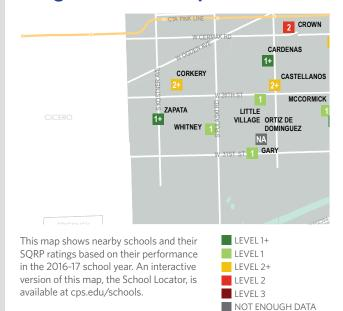
**Enrollment:** 835 **Grades Served:** PK-8

ADA Accessibility Level: Usable

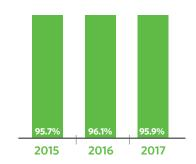
### **Demographics**



### **Neighborhood Map**



#### **Attendance**



**School Connectedness** 

Students' reported sense of membership

in the school community on the 5Essentials survey

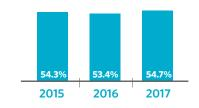
## Grades 3-8 On Track The percent of students in grades 3-8 who have an

Learners

Disadvantaged

Learners

attendance rate of 95% or greater and earned a C or higher in reading and math



### **English Learners**

The percent of students meeting annual growth targets



## STRONG



2016

2017

### **Classroom Rigor**

Students' perception of rigor in the classroom





2017

2016

#### **Suspension Practices**

The percent of students who received one or more out-of-school suspensions



#### **Parent Survey**



WEAK

**Parent-Teacher Partnership** 

NEUTRAL

#### **Quality of Facilities**

WEAK

Response Rate: 43%

#### **Teachers**

