

2017 School Progress Report

Charles Gates Dawes Elementary School

3810 W 81st PI Chicago, IL 60652 (773)535-2350 • http://www.dawes.cps.edu • @ChiPubSchools

Level 1+
Level 1
Level 2+
Level 2
Level 3
Not Enough Data

School Quality Rating

This school received a Level 1 rating based on the CPS School Quality Rating Policy (SQRP). More information about what this rating means and how it is calculated is available at cps.edu/sqrp.

Accountability Status: Good Standing

This school is in Good Standing, based on this and last year's SQRP ratings. This means that the Local School Council (LSC) will oversee this school's funding allocations and Continuous Improvement Work Plan (CIWP). More information is available at cps.edu/LSC

Student Growth



Student Growth at this school was above average, which means the change in NWEA test scores between Spring 2016 and Spring 2017 was greater at this school than at other schools nationally with the same pretest score.

Student Attainment



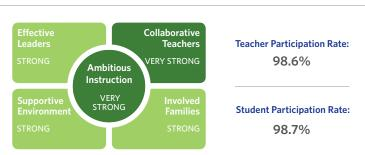
Student Attainment at this school was above average, which means NWEA test scores in Spring 2017 were higher than the national average score



School Culture & Climate



This school is "Well-Organized for Improvement" which means that the school has a very strong culture and climate, suggesting the school is set up for success. Results are based on student and teacher responses to the My Voice, My School 5Essentials survey. For more information on this survey and additional measures of school culture and climate, visit cps.5-essentials.org.



Early Education Award



This school's preschool program has earned a Gold Circle of Quality award from the statewide quality rating system, meeting and exceeding the highest quality of standards for early learning programs. For more information, visit excelerateillinois.com.

Creative Schools



This school is Excelling in the arts. It meets the goals and priorities outlined in the CPS Arts Education Plan, including Staffing & Instruction, Partnerships, Community & Culture, and Budget & Planning. To learn more, visit cpsarts. org/creative-schools-certification.

Healthy Schools



Students learn better at healthy schools! This school is working towards achieving Healthy CPS. Schools must earn four badges to become Healthy CPS. Learn more by visiting www.cps.edu/healthycps.

Supportive Schools



This school has developed an action plan to support social and emotional learning (SEL). Leaders and staff have assessed their school climate, and they are beginning to adopt best practices to support SEL for all students.

2017 School Progress Report

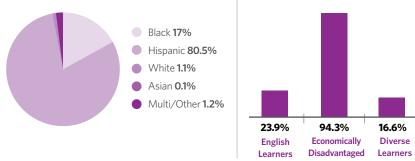
School Stats

School Type: District - Traditional

Enrollment: 1045

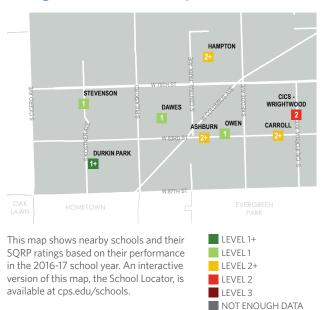
ADA Accessibility Level: Inaccessible

Demographics

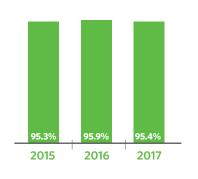


Grades Served: PK-8

Neighborhood Map



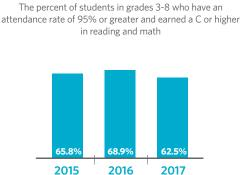
Attendance



School ConnectednessSudents' reported sense of membership
berschild surveySudents' reported sense of membership
berschild surveyStatestic surveyStatestic surveyORY
StatesticORY
StatesticStatestic surveyStatestic surveyORY
StatesticStatestic surveyStatestic survey<td colspan

2017

2016



Grades 3-8 On Track

English Learners The percent of students meeting annual growth targets 29.3% 2016 N/A 2017

Suspension Practices The percent of students who received one or more out-of-school suspensions



Parent Survey

