

# 2017 School Progress Report

# **Asian Human Services - Passages Charter School**

1643 W Bryn Mawr Ave Chicago, IL 60660 (773)433-3530 • http://www.passagescharterschool.com • @ChiPubSchools



Not Enough Data

### **School Quality Rating**

This school received a Level 2+ rating based on the CPS School Quality Rating Policy (SQRP). More information about what this rating means and how it is calculated is available at cps.edu/sqrp.

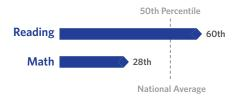
### **Accountability Status: Not Applicable**

This school does not receive an official accountability status because its performance measures are determined by its contract with the Chicago Board of Education.

### **Student Growth**



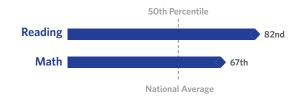
Student Growth at this school was average, which means the change in NWEA test scores between Spring 2016 and Spring 2017 was about the same at this school as at other schools nationally with the same pretest score.



### **Student Attainment**



Student Attainment at this school was above average, which means NWEA test scores in Spring 2017 were higher than the national average score



## **School Culture & Climate**



This school is "Not Yet Organized for Improvement" which means there are several weaknesses with the school's culture and climate, suggesting that the school is not set up for success. Results are based on student and teacher responses to the My Voice, My School 5Essentials survey. For more information on this survey and additional measures of school culture and climate visit cps.5-essentials.org.



**Teacher Participation Rate:** 

83%

Student Participation Rate: 90.8%

# **Early Education Award**

This school does not have a preschool program.

# **Healthy Schools**



Students learn better at healthy schools! This school is working towards achieving Healthy CPS. Schools must earn four badges to become Healthy CPS. Learn more by visiting www.cps.edu/healthycps.

# **Creative Schools**



This school is Developing in the arts. It occasionally meets the goals and priorities of the CPS Arts Education Plan including Staffing & Instruction, Partnerships, Community & Culture and Budget & Planning. To learn more, visit cpsarts.org/creative-schools-certification.

# **Supportive Schools**



This school has not submitted an action plan to support school climate and social & emotional learning (SEL).

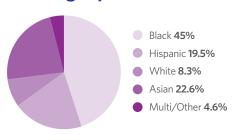
### **School Stats**

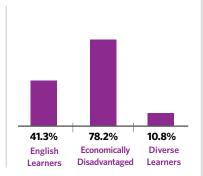
**School Type:** Charter - Traditional

**Enrollment:** 482 **Grades Served:** K-8

ADA Accessibility Level: Unknown

### **Demographics**





## **Neighborhood Map**



This map shows nearby schools and their SQRP ratings based on their performance in the 2016-17 school year. An interactive version of this map, the School Locator, is available at cps.edu/schools.

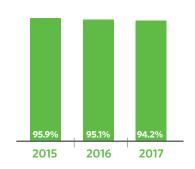
LEVEL 2+

LEVEL 2

LEVEL 3

#### NOT ENOUGH DATA

### **Attendance**



# School Connectedness

Students' reported sense of membership in the school community on the 5Essentials survey





2016

2017

# Classroom Rigor

Students' perception of rigor in the classroom





2016 2017

### **Grades 3-8 On Track**

The percent of students in grades 3-8 who have an attendance rate of 95% or greater and earned a C or higher in reading and math



### **English Learners**

The percent of students meeting annual growth targets





2016

2017

### **Suspension Practices**

The percent of students who received one or more out-of-school suspensions





### **Parent Survey**

#### **School Community**

NEUTRAL

#### Parent-Teacher Partnership

NEUTRAL

#### **Quality of Facilities**

NEUTRAL

Response Rate: 31%

### **Teachers**

