

# 2016 School Progress Report

# **Ombudsman Chicago- Northwest**

7500 N Harlem Ave Chicago, II 60631 (708)669-7828 • http://www.ombudsmancps.com • @ChiPubSchools

# Level 1+ Level 2+ Level 2 Level 3 Not Enough Data

#### **School Quality Rating**

This school recieved a Level 2 rating based on the CPS School Quality Rating Policy (SQRP). More information about what this rating means and how it is calculated is available at cps.edu/sqrp.

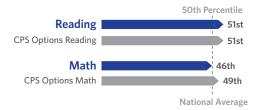
#### **Accountability Status: Not Applicable**

This school does not receive an official accountability status because its performance measures are determined by its contract with the Chicago Board of Education.

#### **Student Growth**



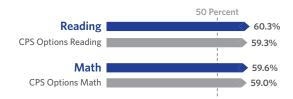
Student Growth measures the change in STAR test scores between two points in time: either fall to spring, winter to spring, or fall to winter depending on available test scores. The growth at this school is above average, which means the students at this school generally showed higher growth than students nationally with the same pretest scores.



# **Students Making Growth Targets**



Students Making Growth Targets is the percent of students who reached the 40th percentile growth on STAR. This school has a high number students reaching this level of growth.



#### School Culture & Climate



This school is "Partially Organized for Improvement" which means that the school's culture and climate has a few strengths, but also has several weaknesses. Results are based on student and teacher responses to the My Voice, My School 5Essentials survey. For more information on this survey and additional measures of school culture and climate visit cps.5-essentials.org.



Teacher Participation Rate: 90.9%

Student Participation Rate: 63.8%

# **Creative Schools**











This school is Emerging in the arts. It rarely meets the goals and priorities outlined in the CPS Arts Education Plan including Staffing & Instruction, Partnerships, Community & Culture, and Budget & Planning. To learn more, visit cpsarts.org/creative-schools-certification.

# **Supportive Schools**



This school did not submit an application for the Supportive School Certification.

## **Early College and Career Programs**

Early College and Career Programs allow students to earn college credit or career credentials while still in high school.











This school has no Early College and Career Programs at this time.

## **Healthy Schools**



Students learn better at healthy schools! This school is working towards achieving Healthy CPS. Schools must earn four badges to become Healthy CPS. Learn more by visiting cps.edu/healthycps.

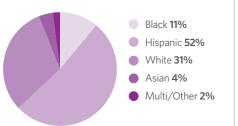
#### **School Stats**

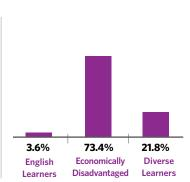
**School Type:** Citywide-Option

**Enrollment:** 248 **Grades Served:** 9-12

ADA Accessibility Level: Unknown

# **Demographics**





# **Neighborhood Map**

MORTON GROVE

01/01/19

DK DIDO



This map shows the location of this Options school. An interactive version of this map, the School Locator, is available at cps.edu/schools.

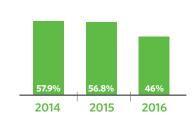
LEVEL 1
LEVEL 2+
LEVEL 2

LEVEL 1+

LEVEL 3

NOT ENOUGH DATA

#### **Attendance**



The percent of students with at least 90% attendance or have improved by at least 3 percentage points

**Growth in Attendance** 



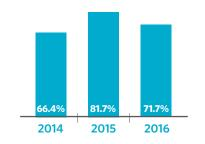


2015

2016

#### Stabilization Rate percent of students who remain en

The percent of students who remain enrolled, completed the program, graduated or transferred



# Students Passing All of Their Classes



28.2%

2015

2016

#### **One-Year Graduation Rate**



85.9%

2015

2016

# **Parent Survey**

#### **School Community**

NOT ENOUGH DATA

#### **Parent-Teacher Partnership**

NOT ENOUGH DATA

#### **Quality of Facilities**

NOT ENOUGH DATA

Response Rate: <30%

#### **Teachers**



Teachers that are National Board Certified



Teachers that are returning from



Teacher attendance

## **Suspension Practices**

The percent of students who received one or more out-of-school suspensions





2016