

2016 School Progress Report

is available at cps.edu/LSC.

Little Black Pearl Art and Design Academy

1060 E 47th St Chicago, II 60653 (773)690-5500 • http://blackpearl.org • @ChiPubSchools

	Level 1+ Level 1
	Level 2+
	Level 2
	Level 3
Ó	Not Enough Data

School Quality Rating

This school recieved a Level 2+ rating based on the CPS School Quality Rating Policy (SQRP). More information about what this rating means and how it is calculated is available at cps.edu/sqrp.

Student Growth

AVERAGE

Student Growth measures the change in STAR test scores between two points in time: either fall to spring, winter to spring, or fall to winter depending on available test scores. The growth at this school is average, which means the students at this school generally showed about the same growth as students nationally with the same pretest scores.

Students Making Growth Targets



Students Making Growth Targets is the percent of students who reached the 40th percentile growth on STAR. This school has a moderate number students reaching this level of growth.

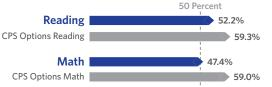


Accountability Status: Good Standing

This school is in Good Standing, based on this and last year's SQRP ratings. This

allocations and Continuous Improvement Work Plan (CIWP). More information

means that the Local School Council (LSC) will oversee this school's funding



School Culture & Climate



This school is "Organized for Improvement" which means that the school has a strong culture and climate with only a few areas for improvement. Results are based on student and teacher responses to the My Voice, My School 5Essentials survey. For more information on this survey and additional measures of school culture and climate visit cps.5-essentials. org.



Creative Schools



This school is Excelling in the arts. It meets the goals and priorities outlined in the CPS Arts Education Plan, including Staffing & Instruction, Partnerships, Community & Culture, and Budget & Planning. To learn more, visit cpsarts. org/creative-schools-certification.

Supportive Schools



This school did not submit an application for the Supportive School Certification.

Early College and Career Programs

Early College and Career Programs allow students to earn college credit or career credentials while still in high school.



This school has no Early College and Career Programs at this time.

Healthy Schools



Students learn better at healthy schools! This school is working towards achieving Healthy CPS. Schools must earn four badges to become Healthy CPS. Learn more by visiting cps.edu/healthycps.

2016 School Progress Report

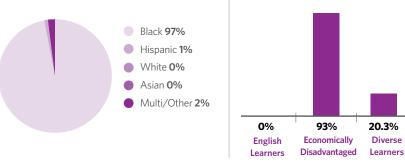
School Stats

School Type: Contract-Option

Enrollment: 158

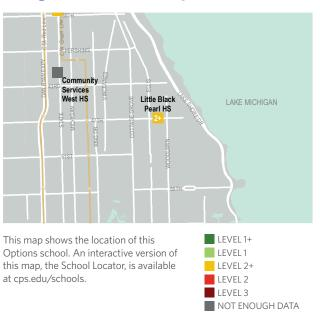
ADA Accessibility Level: Unknown

Demographics

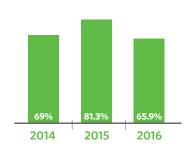


Grades Served: 8-12

Neighborhood Map



Attendance



Growth in Attendance

The percent of students with at least 90% attendance or have improved by at least 3 percentage points

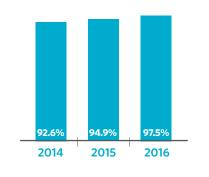


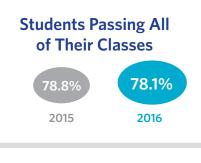
Suspension Practices The percent of students who received one or more out-of-school suspensions



Stabilization Rate

The percent of students who remain enrolled, completed the program, graduated or transferred





One-Year Graduation Rate



Parent Survey

