

2016 School Progress Report

YCCS-Innovations HS of Arts Integration

17 N State St Chicago, II 60602 (312)999-9360 • @ChiPubSchools

Level 1+ Level 1 Level 2+ Level 2 Level 3 Not Enough Data

School Quality Rating

This school recieved a Level 1 rating based on the CPS School Quality Rating Policy (SQRP). More information about what this rating means and how it is calculated is available at cps.edu/sqrp.

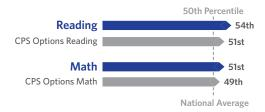
Accountability Status: Not Applicable

This school does not receive an official accountability status because its performance measures are determined by its contract with the Chicago Board of Education.

Student Growth



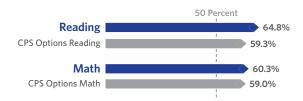
Student Growth measures the change in STAR test scores between two points in time: either fall to spring, winter to spring, or fall to winter depending on available test scores. The growth at this school is above average, which means the students at this school generally showed higher growth than students nationally with the same pretest scores.



Students Making Growth Targets



Students Making Growth Targets is the percent of students who reached the 40th percentile growth on STAR. This school has a high number students reaching this level of growth.



School Culture & Climate



This school is "Organized for Improvement" which means that the school has a strong culture and climate with only a few areas for improvement. Results are based on student and teacher responses to the My Voice, My School 5Essentials survey. For more information on this survey and additional measures of school culture and climate visit cps.5-essentials. org.



Teacher Participation Rate:

82.4%

Student Participation Rate:

53.7%

Creative Schools











This school is Developing in the arts. It occasionally meets the goals and priorities of the CPS Arts Education Plan including Staffing & Instruction, Partnerships, Community & Culture and Budget & Planning. To learn more, visit cpsarts.org/creative-schools-certification.

Supportive Schools



This school did not submit an application for the Supportive School Certification.

Early College and Career Programs

Early College and Career Programs allow students to earn college credit or career credentials while still in high school.











Healthy Schools



Students learn better at healthy schools! This school is working towards achieving Healthy CPS. Schools must earn four badges to become Healthy CPS. Learn more by visiting cps.edu/healthycps.

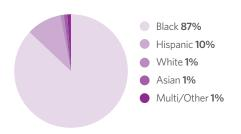
School Stats

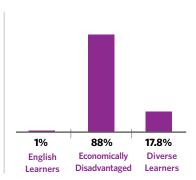
School Type: Charter-Option

Grades Served: 9-12 Enrollment: 400

ADA Accessibility Level: Unknown

Demographics

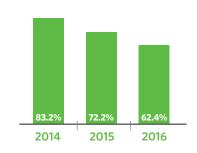




Neighborhood Map



Attendance



Growth in Attendance

The percent of students with at least 90% attendance or have improved by at least 3 percentage points





2015

2016

Suspension Practices

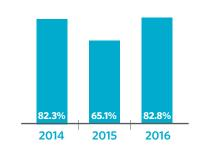
The percent of students who received one or more out-of-school suspensions





Stabilization Rate

The percent of students who remain enrolled. completed the program, graduated or transferred



Students Passing All of Their Classes



41.4%

2015

2016

One-Year Graduation Rate



92.3%

2015

2016

Parent Survey

School Community

NOT ENOUGH DATA

Parent-Teacher Partnership

NOT ENOUGH DATA

Quality of Facilities

NOT ENOUGH DATA

Response Rate: <30%

Teachers



Teachers that are National Board Certified



Teachers that are returning from

N/A

Teacher attendance

