

2016 School Progress Report

YCCS-Charles Hamilton Houston Alternative HS

7847 S Jeffery Blvd Chicago, II 60649 (773)723-9631 • @ChiPubSchools

Level 1+ Level 1 Level 2 Level 3 Not Enough Data

School Quality Rating

This school recieved a Level 2+ rating based on the CPS School Quality Rating Policy (SQRP). More information about what this rating means and how it is calculated is available at cps.edu/sqrp.

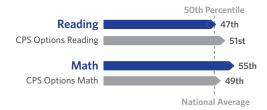
Accountability Status: Not Applicable

This school does not receive an official accountability status because its performance measures are determined by its contract with the Chicago Board of Education.

Student Growth



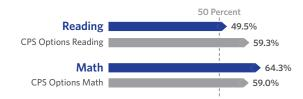
Student Growth measures the change in STAR test scores between two points in time: either fall to spring, winter to spring, or fall to winter depending on available test scores. The growth at this school is above average, which means the students at this school generally showed higher growth than students nationally with the same pretest scores



Students Making Growth Targets



Students Making Growth Targets is the percent of students who reached the 40th percentile growth on STAR. This school has a high number students reaching this level of growth.



School Culture & Climate



This school is "Organized for Improvement" which means that the school has a strong culture and climate with only a few areas for improvement. Results are based on student and teacher responses to the My Voice, My School 5Essentials survey. For more information on this survey and additional measures of school culture and climate visit cps.5-essentials.



career credentials while still in high school.

Early College and Career Programs Early College and Career Programs allow students to earn college credit or

This school has no Early College and Career Programs at this time.

Teacher Participation Rate: 90%

Student Participation Rate: 88.7%

Creative Schools





Supportive Schools







This school has an arts designation of Incomplete Data, and may or may not meet the goals and priorities of the CPS Arts Education Plan, but the school has insufficient data available to complete an assessment. To learn more, visit cpsarts.org/creative-schools-certification.

Healthy Schools

This school did not submit an application for the Supportive School Certification.



Students learn better at healthy schools! This school is working towards achieving Healthy CPS. Schools must earn four badges to become Healthy CPS. Learn more by visiting cps.edu/healthycps.



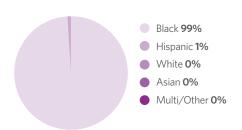
School Stats

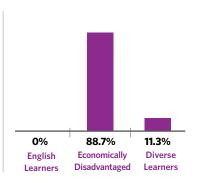
School Type: Charter-Option

Enrollment: 151 **Grades Served:** 9-12

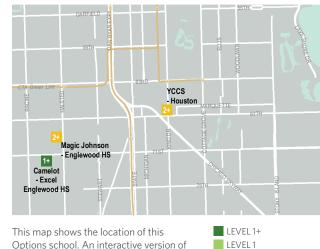
ADA Accessibility Level: Unknown

Demographics





Neighborhood Map

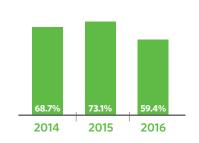


This map shows the location of this Options school. An interactive version of this map, the School Locator, is available at cps.edu/schools.

LEVEL 2
LEVEL 3
NOT ENOUGH DATA

LEVEL 2+

Attendance



Growth in Attendance

The percent of students with at least 90% attendance or have improved by at least 3 percentage points





2015

2016

Suspension Practices

The percent of students who received one or more out-of-school suspensions





Stabilization Rate

The percent of students who remain enrolled, completed the program, graduated or transferred



Students Passing All of Their Classes



78.9%

2015

2016

One-Year Graduation Rate



88.2%

2015

2016

Parent Survey

School Community

STRONG

Parent-Teacher Partnership

NEUTRAL

Quality of Facilities

VERY STRONG

Response Rate: 45%

Teachers

