

2016 School Progress Report

Collins Academy High School

1313 S Sacramento Dr Chicago, Il 60623

(773)534-1840 • http://auslchicago.org/schools/pages/collins • @ChiPubSchools



School Quality Rating

This school recieved a Level 3 rating based on the CPS School Quality Rating Policy (SQRP). More information about what this rating means and how it is calculated is available at cps.edu/sqrp.

Accountability Status: Intensive Support

This school is in Intensive Support, based on this and last year's SQRP ratings. This means that the district will continue to oversee this school's funding allocations and Continuous Improvement Work Plan (CIWP). More information is available at cps.edu/LSC.

Student Growth



Student Growth at this school was far below average, which means that students' 2016 ACT composite scores were much less than their predicted ACT composite scores, by -2 points. Growth is measured in average points above or below the average predicted score.



Student Attainment



Student Attainment at this school was far below average, which means ACT scores in Spring 2016 were much lower than the national average score.



School Culture & Climate



This school is "Not Yet Organized for Improvement" which means there are several weaknesses with the school's culture and climate, suggesting that the school is not set up for success. Results are based on student and teacher responses to the My Voice, My School 5Essentials survey. For more information on this survey and additional measures of school culture and climate visit cps.5-essentials.org.



Teacher Participation Rate: 87.9%

Student Participation Rate:

75.8%

Creative Schools



This school is Developing in the arts. It occasionally meets the goals and priorities of the CPS Arts Education Plan including Staffing & Instruction, Partnerships, Community & Culture and Budget & Planning. To learn more, visit cpsarts.org/creative-schools-certification.

Early College and Career Programs

Early College and Career Programs allow students to earn college credit or career credentials while still in high school.











This school has no Early College and Career Programs at this time.

Supportive Schools



This school did not submit an application for the Supportive School Certification.

Healthy Schools



Students learn better at healthy schools! This school is working towards achieving Healthy CPS. Schools must earn four badges to become Healthy CPS. Learn more by visiting cps.edu/healthycps.

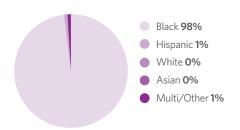
School Stats

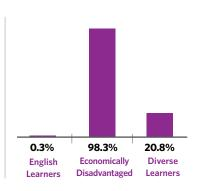
School Type: Citywide

Enrollment: 355 **Grades Served:** 8-12

ADA Accessibility Level: Usable

Demographics





Neighborhood Map



This map shows nearby schools and their SQRP ratings based on their performance in the 2015-16 school year. An interactive version of this map, the School Locator, is available at cps.edu/schools.

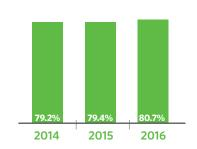
LEVEL 2+

NOT ENOUGH DATA

LEVEL 1

LEVEL 3

Attendance



Freshmen On Track

The percent of freshmen who earned five or more credits without failing more than one semester core class

72.6%

69.7%

2015

2016

School Connectedness

Students' reported sense of membership in the school community on the 5Essentials survey



WEAK

2015

2016

Suspension Practices

The percent of students who received one or more out-of-school suspensions

33.6%

2016

Graduation Rate



College Enrollment of Graduates

39.1%

41.2%

2015

2016

Early College and Career Credential Attainment

20.8%

30.3%

2015

2016

One-Year Dropout Rate

8.2%

8.4%

2015

2016

Parent Survey

School Community

NOT ENOUGH DATA

Parent-Teacher Partnership

NOT ENOUGH DATA

Quality of Facilities

NOT ENOUGH DATA

Response Rate: <30%

Teachers

3.8%

Teachers that are National Board Certified

64.5%

Teachers that are returning from last year

91.1%

Teacher attendance

