

# 2016 School Progress Report

# **Bronzeville Scholastic Academy High School**

4934 S Wabash Ave Chicago, II 60615

(773)535-1150 • http://www.bronzevillescholastic.com • @ChiPubSchools



#### **School Quality Rating**

This school recieved a Level 2 rating based on the CPS School Quality Rating Policy (SQRP). More information about what this rating means and how it is calculated is available at cps.edu/sqrp.

#### **Accountability Status: Provisional Support**

This school is in Provisional Support, based on this and last year's SQRP ratings. This means that the district may oversee this school's curriculum, student services, staff development, or budget. More information is available at cps.edu/LSC.

#### **Student Growth**



Student Growth at this school was far below average, which means that students' 2016 ACT composite scores were much less than their predicted ACT composite scores, by -1.8 points. Growth is measured in average points above or below the average predicted score.



#### **Student Attainment**



Student Attainment at this school was far below average, which means ACT scores in Spring 2016 were much lower than the national average score.



### School Culture & Climate



This school is "Partially Organized for Improvement" which means that the school's culture and climate has a few strengths, but also has several weaknesses. Results are based on student and teacher responses to the My Voice, My School 5Essentials survey. For more information on this survey and additional measures of school culture and climate visit cps.5-essentials.org.



career credentials while still in high school.

**Early College and Career Programs** 

Early College and Career Programs allow students to earn college credit or

Teacher Participation Rate: 54.3%

Student Participation Rate: 35.9%

#### **Creative Schools**



This school is Developing in the arts. It occasionally meets the goals and priorities of the CPS Arts Education Plan including Staffing & Instruction, Partnerships, Community & Culture and Budget & Planning. To learn more, visit cpsarts.org/creative-schools-certification.

# **Healthy Schools**



Students learn better at healthy schools! This school is working towards achieving Healthy CPS. Schools must earn four badges to become Healthy CPS. Learn more by visiting cps.edu/healthycps.

# **Supportive Schools**



This school did not submit an application for the Supportive School Certification.

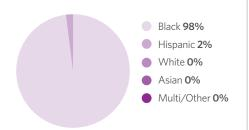
### **School Stats**

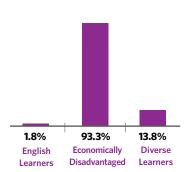
**School Type:** Citywide

**Grades Served:** 8-12 **Enrollment:** 448

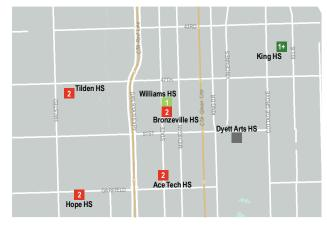
**ADA Accessibility Level:** First Floor Usable

# **Demographics**





## **Neighborhood Map**



This map shows nearby schools and their SQRP ratings based on their performance in the 2015-16 school year. An interactive version of this map, the School Locator, is available at cps.edu/schools.

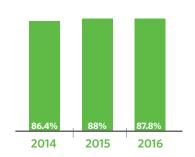
LEVEL 1+ LEVEL 1

LEVEL 2+

LEVEL 2 LEVEL 3

NOT ENOUGH DATA

#### **Attendance**



#### Freshmen On Track

The percent of freshmen who earned five or more credits without failing more than one semester core class

2015

# 2016

#### **School Connectedness**

Students' reported sense of membership in the school community on the 5Essentials survey



N/A

2015

2016

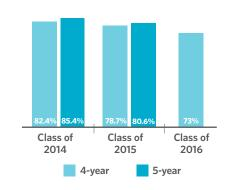
#### **Suspension Practices**

The percent of students who received one or more out-of-school suspensions



14.8% 2016

#### **Graduation Rate**



#### **College Enrollment of Graduates**

2015

2016

#### **Early College and Career Credential Attainment**

19.8%

2015

2016

#### **One-Year Dropout Rate**

1.9%

2015

2016

### **Parent Survey**

NEUTRAL

NEUTRAL

**NEUTRAL** 

Response Rate: 31%

#### **Teachers**

16.1%

Teachers that are National Board Certified

**75%** 

Teachers that are returning from last year

89%

Teacher attendance



