

2016 School Progress Report

Daniel Hale Williams Prep School of Medicine

4934 S Wabash Ave Chicago, II 60615

(773)535-1120 • http://www.dhwprepmed.org • @ChiPubSchools

Level 1+ Level 2+ Level 2 Level 3 Not Enough Data

School Quality Rating

This school recieved a Level 1 rating based on the CPS School Quality Rating Policy (SQRP). More information about what this rating means and how it is calculated is available at cps.edu/sqrp.

Accountability Status: Good Standing

This school is in Good Standing, based on this and last year's SQRP ratings. This means that the Local School Council (LSC) will oversee this school's funding allocations and Continuous Improvement Work Plan (CIWP). More information is available at cps.edu/LSC.

Student Growth



Student Growth at this school was average, which means that students' 2016 ACT composite scores were close to their predicted ACT composite scores, by -0.5 points. Growth is measured in average points above or below the average predicted score.



Student Attainment



Student Attainment at this school was below average, which means ACT scores in Spring 2016 were lower than the national average score.



School Culture & Climate



This school is "Well-Organized for Improvement" which means that the school has a very strong culture and climate, suggesting the school is set up for success. Results are based on student and teacher responses to the My Voice, My School 5Essentials survey. For more information on this survey and additional measures of school culture and climate, visit cps.5-essentials.org.



Teacher Participation Rate: 81%

Student Participation Rate: 90%

Creative Schools



This school is Strong in the arts. It nearly meets the goals and priorities outlined in the CPS Arts Education Plan, including Staffing & Instruction, Partnerships, Community & Culture, and Budget & Planning. To learn more, visit cpsarts.org/creative-schools-certification.

Supportive Schools



This school did not submit an application for the Supportive School Certification.

Early College and Career Programs

Early College and Career Programs allow students to earn college credit or career credentials while still in high school.











Healthy Schools



Students learn better at healthy schools! This school is working towards achieving Healthy CPS. Schools must earn four badges to become Healthy CPS. Learn more by visiting cps.edu/healthycps.

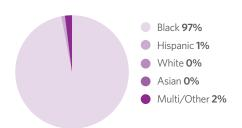
School Stats

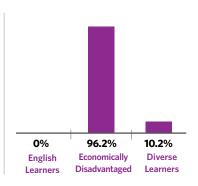
School Type: Citywide

Grades Served: 9-12 **Enrollment: 265**

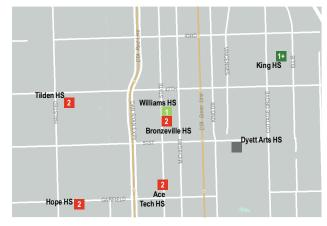
ADA Accessibility Level: First Floor Usable

Demographics





Neighborhood Map



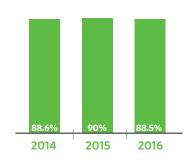
This map shows nearby schools and their SQRP ratings based on their performance in the 2015-16 school year. An interactive version of this map, the School Locator, is available at cps.edu/schools.

LEVEL 1+ LEVEL 1 LEVEL 2+

LEVEL 2 LEVEL 3

NOT ENOUGH DATA

Attendance



Freshmen On Track

The percent of freshmen who earned five or more credits without failing more than one semester core class

2015

2016

School Connectedness

Students' reported sense of membership in the school community on the 5Essentials survey



NEUTRAL

2015

2016

Suspension Practices

The percent of students who received one or more out-of-school suspensions



21.1%

Graduation Rate



College Enrollment of Graduates

2015

2016

Early College and Career Credential Attainment

27.4%

2015

2016

One-Year Dropout Rate

1.2%

2015

2016

Parent Survey

STRONG

Parent-Teacher Partnership

STRONG

NEUTRAL

Response Rate: 49%

Teachers

9.5%

Teachers that are National Board Certified

82.6%

Teachers that are returning from last year

91.1%

Teacher attendance





