

2016 School Progress Report

Phoenix Military Academy High School

145 S Campbell Ave Chicago, II 60612 (773)534-7275 • http://www.phoenixmilitary.org • @ChiPubSchools

Level 1+ Level 1 Level 2+

Not Enough Data

Level 2

Level 3

School Quality Rating

This school recieved a Level 1+ rating based on the CPS School Quality Rating Policy (SQRP). More information about what this rating means and how it is calculated is available at cps.edu/sqrp.

Accountability Status: Good Standing

This school is in Good Standing, based on this and last year's SQRP ratings. This means that the Local School Council (LSC) will oversee this school's funding allocations and Continuous Improvement Work Plan (CIWP). More information is available at cps.edu/LSC.

Student Growth



Student Growth at this school was above average, which means that students' 2016 ACT composite scores were greater than their predicted ACT composite scores, by 0.6 points. Growth is measured in average points above or below the average predicted score.



Student Attainment



Student Attainment at this school was average, which means ACT scores in Spring 2016 were about the same as the national average score.



School Culture & Climate



This school is "Well-Organized for Improvement" which means that the school has a very strong culture and climate, suggesting the school is set up for success. Results are based on student and teacher responses to the My Voice, My School 5Essentials survey. For more information on this survey and additional measures of school culture and climate, visit cps.5-essentials.org.



career credentials while still in high school.

Early College and Career Programs

Early College and Career Programs allow students to earn college credit or

Teacher Participation Rate: 97%

Student Participation Rate: 98.1%

Creative Schools









This school is Developing in the arts. It occasionally meets the goals and priorities of the CPS Arts Education Plan including Staffing & Instruction, Partnerships, Community & Culture and Budget & Planning. To learn more, visit cpsarts.org/creative-schools-certification.

Healthy Schools



Students learn better at healthy schools! This school is working towards achieving Healthy CPS. Schools must earn four badges to become Healthy CPS. Learn more by visiting cps.edu/healthycps.

Supportive Schools



This school has begun building support for social and emotional learning (SEL). Leaders and staff have assessed their school climate, and they are beginning to adopt best practices to support SEL for all students.

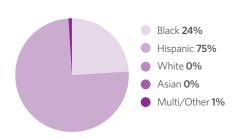
School Stats

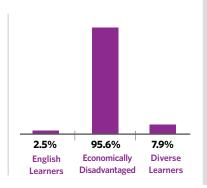
School Type: Citywide

Enrollment: 520 **Grades Served:** 9-12

ADA Accessibility Level: Usable

Demographics





Graduation Rate

Class of

2015

Neighborhood Map



This map shows nearby schools and their SQRP ratings based on their performance in the 2015-16 school year. An interactive version of this map, the School Locator, is available at cps.edu/schools.

LEVEL 2+

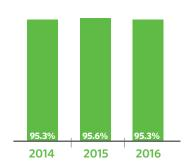
LEVEL 2

LEVEL 3

LEVEL 1

NOT ENOUGH DATA

Attendance



Freshmen On Track

The percent of freshmen who earned five or more credits without failing more than one semester core class

91%

94.9%

2015

2016

STRONG

2016

College Enrollment of Graduates

4-year

53.4%

Class of

2014

45.2%

5-year

Class of

2016

2015

2016

Early College and Career Credential Attainment

86%

89.9%

2015

0.8%

2016

Suspension Practices

School Connectedness

Students' reported sense of membership in the

school community on the 5Essentials survey

The percent of students who received one or more out-of-school suspensions



2015

6.5%

One-Year Dropout Rate

0.2%

2015

2016

Parent Survey

School Community

STRONG

Parent-Teacher Partnership

STRONG

Quality of Facilities

STRONG

Response Rate: 70%

Teachers

14.3%

Teachers that are National Board Certified

92.9%

Teachers that are returning from last year

92.1%

Teacher attendance

