

2016 School Progress Report

Chicago Military Academy High School

3519 S Giles Ave Chicago, Il 60653

(773)534-9750 • http://www.chicagomilitaryacademy.org • @ChiPubSchools

Level 1+ Level 1 Level 2+ Level 2 Level 3 Not Enough Data

School Quality Rating

This school recieved a Level 1 rating based on the CPS School Quality Rating Policy (SQRP). More information about what this rating means and how it is calculated is available at cps.edu/sqrp.

Accountability Status: Good Standing

This school is in Good Standing, based on this and last year's SQRP ratings. This means that the Local School Council (LSC) will oversee this school's funding allocations and Continuous Improvement Work Plan (CIWP). More information is available at cps.edu/LSC.

Student Growth



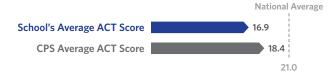
Student Growth at this school was average, which means that students' 2016 ACT composite scores were close to their predicted ACT composite scores, by -0.4 points. Growth is measured in average points above or below the average predicted score.



Student Attainment



Student Attainment at this school was below average, which means ACT scores in Spring 2016 were lower than the national average score.



School Culture & Climate



This school is "Moderately Organized for Improvement" which means that the school has both strengths and weaknesses in their culture and climate. Results are based on student and teacher responses to the My Voice, My School 5Essentials survey. For more information on this survey and additional measures of school culture and climate visit cps.5-essentials.org.



Teacher Participation Rate: 96.3%

Student Participation Rate: 94.7%

Creative Schools







This school is Developing in the arts. It occasionally meets the goals and priorities of the CPS Arts Education Plan including Staffing & Instruction, Partnerships, Community & Culture and Budget & Planning. To learn more, visit cpsarts.org/creative-schools-certification.

Early College and Career Programs allow students to earn college credit or

Early College and Career Programs allow students to earn college credit or career credentials while still in high school.











Supportive Schools



This school has shown evidence of support for social and emotional learning (SEL). This may include SEL action plans, training for teachers and staff, family and community partnerships, time for SEL in the master schedule, and/or targeted and intensive SEL services.

Healthy Schools



Students learn better at healthy schools! This school is working towards achieving Healthy CPS. Schools must earn four badges to become Healthy CPS. Learn more by visiting cps.edu/healthycps.

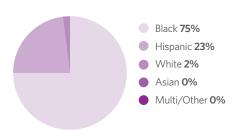
School Stats

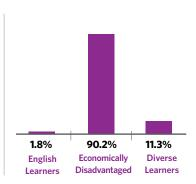
School Type: Citywide

Enrollment: 326 **Grades Served:** 8-12

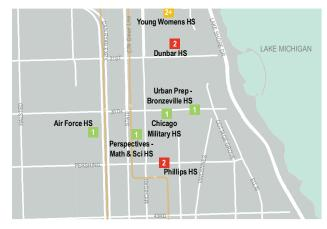
ADA Accessibility Level: Usable

Demographics





Neighborhood Map



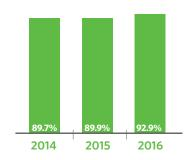
This map shows nearby schools and their SQRP ratings based on their performance in the 2015-16 school year. An interactive version of this map, the School Locator, is available at cps.edu/schools.

LEVEL 1+
LEVEL 1
LEVEL 2+
LEVEL 2

NOT ENOUGH DATA

LEVEL 3

Attendance



Freshmen On Track

The percent of freshmen who earned five or more credits without failing more than one semester core class

91.9%

96.4%

2015

2016

School Connectedness

Students' reported sense of membership in the school community on the 5Essentials survey



NEUTRAL

2015

2016

Suspension Practices

The percent of students who received one or more out-of-school suspensions



16.7%

Graduation Rate



College Enrollment of Graduates

65.7%

44.8%

2015

2016

Early College and Career Credential Attainment

69%

82.4%

2015 2016

One-Year Dropout Rate

1.6%

0.3%

2015

2016

Parent Survey

School Community

STRONG

Parent-Teacher Partnership

STRONG

Quality of Facilities

STRONG

Response Rate: 37%

Teachers

0%

Teachers that are National Board Certified

73.9%

Teachers that are returning from last year

91.9%

Teacher attendance

