

2016 School Progress Report

Chicago High School for Agricultural Sciences

3857 W 111th St Chicago, II 60655

(773)535-2500 • http://www.chicagoagr.org • @ChiPubSchools

Level 1+

Level 2+

Level 3

Not Enough Data

School Quality Rating

This school recieved a Level 1+ rating based on the CPS School Quality Rating Policy (SQRP). More information about what this rating means and how it is calculated is available at cps.edu/sqrp.

Accountability Status: Good Standing

This school is in Good Standing, based on this and last year's SQRP ratings. This means that the Local School Council (LSC) will oversee this school's funding allocations and Continuous Improvement Work Plan (CIWP). More information is available at cps.edu/LSC.

Student Growth



Student Growth at this school was above average, which means that students' 2016 ACT composite scores were greater than their predicted ACT composite scores, by 0.8 points. Growth is measured in average points above or below the average predicted score.



Student Attainment



Student Attainment at this school was average, which means ACT scores in Spring 2016 were about the same as the national average score.



School Culture & Climate



This school is "Well-Organized for Improvement" which means that the school has a very strong culture and climate, suggesting the school is set up for success. Results are based on student and teacher responses to the My Voice, My School 5Essentials survey. For more information on this survey and additional measures of school culture and climate, visit cps.5-essentials.org.



Teacher Participation Rate: 63.1%

Student Participation Rate:

86.2%

Creative Schools











This school is Developing in the arts. It occasionally meets the goals and priorities of the CPS Arts Education Plan including Staffing & Instruction, Partnerships, Community & Culture and Budget & Planning. To learn more, visit cpsarts.org/creative-schools-certification.

Supportive Schools



This school did not submit an application for the Supportive School Certification.

Early College and Career Programs

Early College and Career Programs allow students to earn college credit or career credentials while still in high school.











Healthy Schools



Students learn better at healthy schools! This school is working towards achieving Healthy CPS. Schools must earn four badges to become Healthy CPS. Learn more by visiting cps.edu/healthycps.

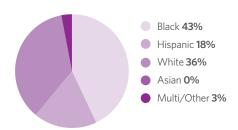
School Stats

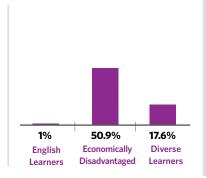
School Type: High School Magnet

Enrollment: 717 **Grades Served:** 9-12

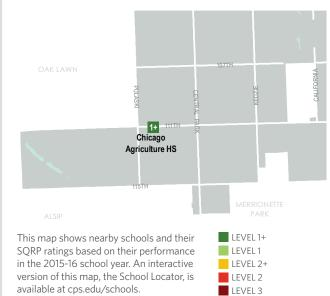
ADA Accessibility Level: Usable

Demographics

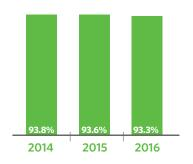




Neighborhood Map



Attendance



Freshmen On Track

The percent of freshmen who earned five or more credits without failing more than one semester core class

93.9%

92.8%

2015

2016

School Connectedness

Students' reported sense of membership in the school community on the 5Essentials survey



STRONG

2015

2016

Suspension Practices

The percent of students who received one or more out-of-school suspensions

2.1%

2016

Graduation Rate



College Enrollment of Graduates

79.1%

79.8%

2015

2016

Early College and Career Credential Attainment

62.6%

62.1%

2015

2016

One-Year Dropout Rate

2%

2.1%

2016

Parent Survey

NOT ENOUGH DATA

School Community

NEUTRAL

Parent-Teacher Partnership

WEAK

Quality of Facilities

STRONG

Response Rate: 37%

Teachers

Teachers that are National Board Certified

Teachers that are returning from last year

89.2% Teacher attendance

