

2016 School Progress Report

Gurdon S Hubbard High School

6200 S Hamlin Ave Chicago, Il 60629 (773)535-2200 • http://www.hubbardhighschool.org • @ChiPubSchools

Level 1+
Level 1
Level 2+
Level 2
Level 3
Not Enough Data

School Quality Rating

This school recieved a Level 1 rating based on the CPS School Quality Rating Policy (SQRP). More information about what this rating means and how it is calculated is available at cps.edu/sqrp.

Accountability Status: Good Standing

This school is in Good Standing, based on this and last year's SQRP ratings. This means that the Local School Council (LSC) will oversee this school's funding allocations and Continuous Improvement Work Plan (CIWP). More information is available at cps.edu/LSC.

Student Growth

BELOW AVERAGE Student Growth at this school was below average, which means that students' 2016 ACT composite scores were less than their predicted ACT composite scores, by -0.6 points. Growth is measured in average points above or below the average predicted score.

Student Attainment

BELOW AVERAGE Student Attainment at this school was below average, which means ACT scores in Spring 2016 were lower than the national average score.





School Culture & Climate



This school is "Well-Organized for Improvement" which means that the school has a very strong culture and climate, suggesting the school is set up for success. Results are based on student and teacher responses to the My Voice, My School 5Essentials survey. For more information on this survey and additional measures of school culture and climate, visit cps.5-essentials.org.



Creative Schools



This school is Developing in the arts. It occasionally meets the goals and priorities of the CPS Arts Education Plan including Staffing & Instruction, Partnerships, Community & Culture and Budget & Planning. To learn more, visit cpsarts.org/creative-schools-certification.

Supportive Schools



This school did not submit an application for the Supportive School Certification.

Early College and Career Programs

Early College and Career Programs allow students to earn college credit or career credentials while still in high school.



Healthy Schools



Students learn better at healthy schools! This school is working towards achieving Healthy CPS. Schools must earn four badges to become Healthy CPS. Learn more by visiting cps.edu/healthycps.

School Stats

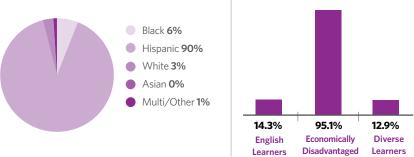
School Type: Neighborhood

Enrollment: 1,705

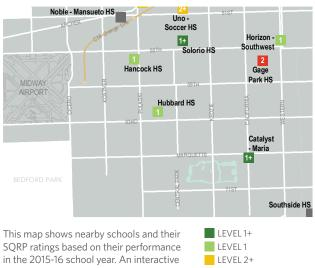
Grades Served: 8-12

ADA Accessibility Level: First Floor Usable

Demographics



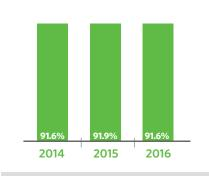
Neighborhood Map



version of this map, the School Locator, is available at cps.edu/schools.

LEVEL 2 LEVEL 3 NOT ENOUGH DATA

Attendance

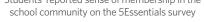


Freshmen On Track The percent of freshmen who earned five

or more credits without failing more than one semester core class



School Connectedness Students' reported sense of membership in the



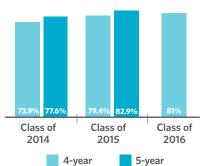


Suspension Practices

The percent of students who received one or more out-of-school suspensions







College Enrollment of Graduates

56.2% 59.8% 2015 2016

Early College and Career Credential Attainment

48.8%	51.5%
2015	2016

One-Year Dropout Rate



Parent Survey



90.3% Teacher attendance