

2016 School Progress Report

Charles P Steinmetz College Preparatory HS

3030 N Mobile Ave Chicago, II 60634 (773)534-3030 • http://www.steinmetzcp.org • @ChiPubSchools



School Quality Rating

This school recieved a Level 2 rating based on the CPS School Quality Rating Policy (SQRP). More information about what this rating means and how it is calculated is available at cps.edu/sqrp.

Accountability Status: Intensive Support

This school is in Intensive Support, based on this year's SQRP rating. This means that the district will oversee this school's funding allocations and Continuous Improvement Work Plan (CIWP). More information is available at cps.edu/LSC.

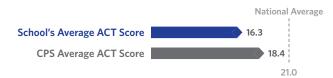
Student Growth

BELOW AVERAGE Student Growth at this school was below average, which means that students' 2016 ACT composite scores were less than their predicted ACT composite scores, by -0.7 points. Growth is measured in average points above or below the average predicted score.

Student Attainment

BELOW AVERAGE Student Attainment at this school was below average, which means ACT scores in Spring 2016 were lower than the national average score.

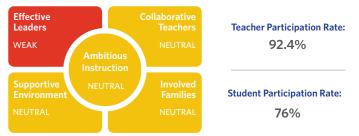




School Culture & Climate



This school is "Partially Organized for Improvement" which means that the school's culture and climate has a few strengths, but also has several weaknesses. Results are based on student and teacher responses to the My Voice, My School 5Essentials survey. For more information on this survey and additional measures of school culture and climate visit cps.5essentials.org.



Creative Schools



This school is Developing in the arts. It occasionally meets the goals and priorities of the CPS Arts Education Plan including Staffing & Instruction, Partnerships, Community & Culture and Budget & Planning. To learn more, visit cpsarts.org/creative-schools-certification.

Supportive Schools



This school did not submit an application for the Supportive School Certification.

Early College and Career Programs

Early College and Career Programs allow students to earn college credit or career credentials while still in high school.



Healthy Schools



Students learn better at healthy schools! This school is working towards achieving Healthy CPS. Schools must earn four badges to become Healthy CPS. Learn more by visiting cps.edu/healthycps.

2016 School Progress Report

School Stats

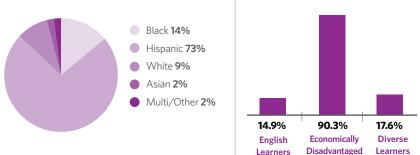
School Type: Neighborhood

Enrollment: 1,545

Grades Served: 8-12

ADA Accessibility Level: Not Accessible

Demographics



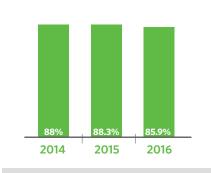
Neighborhood Map



version of this map, the School Locator, is available at cps.edu/schools.



Attendance



Freshmen On Track The percent of freshmen who earned five or more credits without failing more than one semester core class 78%



School Connectedness Students' reported sense of membership in the

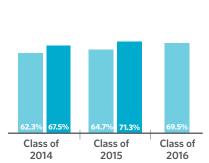
school community on the 5Essentials survey



Suspension Practices

The percent of students who received one or more out-of-school suspensions





College Enrollment of Graduates

5-year

4-year

47.4% 50.1% 2015 2016

Early College and Career Credential Attainment

35.7%	32.1%
2015	2016

One-Year Dropout Rate



Parent Survey School Community

NOT ENOUGH DATA **Parent-Teacher Partnership**

NOT ENOUGH DATA

Quality of Facilities

NOT ENOUGH DATA

Response Rate: <30%



Teacher attendance

Graduation Rate