

## 2016 School Progress Report

## John F Kennedy High School

6325 W 56th St Chicago, II 60638 (773)535-2325 • http://www.kennedyhschicago.org • @ChiPubSchools

# Level 1+ Level 2+ Level 2 Level 3 Not Enough Data

#### **School Quality Rating**

This school recieved a Level 2+ rating based on the CPS School Quality Rating Policy (SQRP). More information about what this rating means and how it is calculated is available at cps.edu/sqrp.

### **Accountability Status: Good Standing**

This school is in Good Standing, based on this and last year's SQRP ratings. This means that the Local School Council (LSC) will oversee this school's funding allocations and Continuous Improvement Work Plan (CIWP). More information is available at cps.edu/LSC.

#### **Student Growth**



Student Growth at this school was average, which means that students' 2016 ACT composite scores were close to their predicted ACT composite scores, by -0.2 points. Growth is measured in average points above or below the average predicted score.



## **Student Attainment**



Student Attainment at this school was below average, which means ACT scores in Spring 2016 were lower than the national average score.



## **School Culture & Climate**



This school is "Organized for Improvement" which means that the school has a strong culture and climate with only a few areas for improvement. Results are based on student and teacher responses to the My Voice, My School 5Essentials survey. For more information on this survey and additional measures of school culture and climate visit cps.5-essentials. org.



Teacher Participation Rate: 86.1%

Student Participation Rate: 98.8%

## **Creative Schools**



This school is Excelling in the arts. It meets the goals and priorities outlined in the CPS Arts Education Plan, including Staffing & Instruction, Partnerships, Community & Culture, and Budget & Planning. To learn more, visit cpsarts. org/creative-schools-certification.

## **Supportive Schools**



This school did not submit an application for the Supportive School Certification.

## **Early College and Career Programs**

Early College and Career Programs allow students to earn college credit or career credentials while still in high school.











## **Healthy Schools**



Students learn better at healthy schools! This school is working towards achieving Healthy CPS. Schools must earn four badges to become Healthy CPS. Learn more by visiting cps.edu/healthycps.

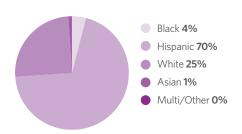
## **School Stats**

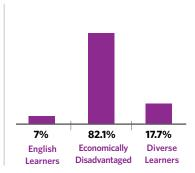
School Type: Neighborhood

**Grades Served:** 6-12 Enrollment: 1,629

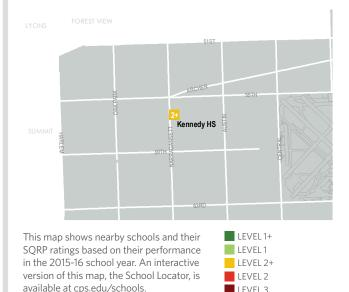
ADA Accessibility Level: Usable

## **Demographics**

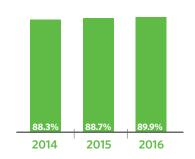




## **Neighborhood Map**



#### **Attendance**



#### Freshmen On Track

The percent of freshmen who earned five or more credits without failing more than one semester core class

2015

2016

#### **School Connectedness**

Students' reported sense of membership in the school community on the 5Essentials survey



**WEAK** 

2015

2016

#### **Suspension Practices**

The percent of students who received one or more out-of-school suspensions



10.1<u>%</u>

#### **Graduation Rate**



#### **College Enrollment of Graduates**

2015

2016

#### **Early College and Career Credential Attainment**

25.8%

2016

2015

#### **One-Year Dropout Rate**

6.9%

2015

2016

#### **Parent Survey**

LEVEL 3

NOT ENOUGH DATA

**School Community** 

NOT ENOUGH DATA

**Parent-Teacher Partnership** 

**NOT ENOUGH DATA** 

**Quality of Facilities** 

NOT ENOUGH DATA

Response Rate: <30%

#### **Teachers**

8.3%

Teachers that are National Board Certified

93.3%

Teachers that are returning from last year

90%

Teacher attendance

