

2016 School Progress Report

Walter Payton College Preparatory High School

1034 N Wells St Chicago, II 60610 (773)534-0034 • http://www.wpcp.org • @ChiPubSchools



Level 1+
Level 1
Level 2+
Level 2
Level 3
Not Enough Data

School Quality Rating

This school recieved a Level 1+ rating based on the CPS School Quality Rating Policy (SQRP). More information about what this rating means and how it is calculated is available at cps.edu/sqrp.

Accountability Status: Good Standing

This school is in Good Standing, based on this and last year's SQRP ratings. This means that the Local School Council (LSC) will oversee this school's funding allocations and Continuous Improvement Work Plan (CIWP). More information is available at cps.edu/LSC.

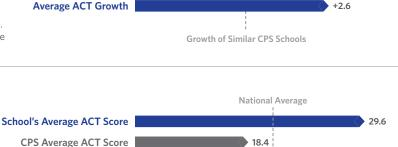
Student Growth



Student Growth at this school was far above average, which means that students' 2016 ACT composite scores were much greater than their predicted ACT composite scores, by 2.6 points. Growth is measured in average points above or below the average predicted score.

Student Attainment

FAR ABOVE AVERAGE Student Attainment at this school was far above average, which means ACT scores in Spring 2016 were much higher than the national average score.



School Culture & Climate



This school is "Well-Organized for Improvement" which means that the school has a very strong culture and climate, suggesting the school is set up for success. Results are based on student and teacher responses to the My Voice, My School 5Essentials survey. For more information on this survey and additional measures of school culture and climate, visit cps.5-essentials.org.



21.0

Creative Schools



This school is Excelling in the arts. It meets the goals and priorities outlined in the CPS Arts Education Plan, including Staffing & Instruction, Partnerships, Community & Culture, and Budget & Planning. To learn more, visit cpsarts. org/creative-schools-certification.

Supportive Schools



This school did not submit an application for the Supportive School Certification.

Early College and Career Programs

Early College and Career Programs allow students to earn college credit or career credentials while still in high school.



Healthy Schools



Students learn better at healthy schools! This school is working towards achieving Healthy CPS. Schools must earn four badges to become Healthy CPS. Learn more by visiting cps.edu/healthycps.

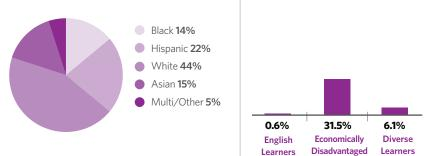
School Stats

School Type: Selective Enrollment High School

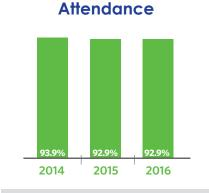
Enrollment: 887

ADA Accessibility Level: Usable

Demographics



Grades Served: 9-12



Freshmen On Track The percent of freshmen who earned five

or more credits without failing more than one semester core class

96.9%	99.6%
2015	2016

School Connectedness

Students' reported sense of membership in the school community on the 5Essentials survey



Suspension Practices

The percent of students who received one or more out-of-school suspensions



Graduation Rate



College Enrollment of Graduates

> 83.7% 87.7% 2015 2016

Early College and Career Credential Attainment

88.9%	95.4%
2015	2016

One-Year Dropout Rate

0.4% 0.7% 2015 2016

Neighborhood Map



SQRP ratings based on their performance in the 2015-16 school year. An interactive version of this map, the School Locator, is available at cps.edu/schools. LEVEL 1+ LEVEL 1 LEVEL 2+ LEVEL 2 LEVEL 3 NOT ENOUGH DATA

Parent Survey

