

2016 School Progress Report

ASPIRA Business and Finance

2989 N Milwaukee Ave Chicago, II 60618-7347 (773)252-0970 • http://www.aspirail.org/domain/95 • @ChiPubSchools

Level 1+

Level 2+

Level 3

Not Enough Data

School Quality Rating

This school recieved a Level 1+ rating based on the CPS School Quality Rating Policy (SQRP). More information about what this rating means and how it is calculated is available at cps.edu/sqrp.

Accountability Status: Not Applicable

This school does not receive an official accountability status because its performance measures are determined by its contract with the Chicago Board of Education.

Student Growth



CPS does not have enough information about students' ACT test scores to determine growth for this school.



Student Attainment



CPS does not have enough information about students' ACT test scores to determine attainment for this school.



School Culture & Climate



This school is "Organized for Improvement" which means that the school has a strong culture and climate with only a few areas for improvement. Results are based on student and teacher responses to the My Voice, My School 5Essentials survey. For more information on this survey and additional measures of school culture and climate visit cps.5-essentials. org.



Teacher Participation Rate: 99.9%

Student Participation Rate: 94.2%

Creative Schools



This school has an arts designation of Incomplete Data, and may or may not meet the goals and priorities of the CPS Arts Education Plan, but the school has insufficient data available to complete an assessment. To learn more, visit cpsarts.org/creative-schools-certification.

Supportive Schools



This school did not submit an application for the Supportive School Certification.

Early College and Career Programs

Early College and Career Programs allow students to earn college credit or career credentials while still in high school.











This school has no Early College and Career Programs at this time.

Healthy Schools



school is working towards achieving Healthy CPS. Schools must earn four badges to become Healthy CPS. Learn more by visiting cps.edu/healthycps.

Students learn better at healthy schools! This

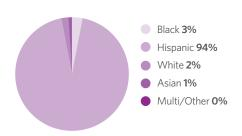
School Stats

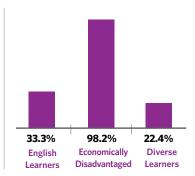
School Type: Charter

Grades Served: 9 **Enrollment: 165**

ADA Accessibility Level: Unknown

Demographics





Neighborhood Map



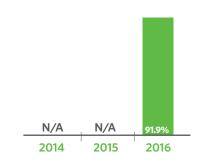
This map shows nearby schools and their SQRP ratings based on their performance in the 2015-16 school year. An interactive version of this map, the School Locator, is available at cps.edu/schools.

LEVEL 2 LEVEL 3 NOT ENOUGH DATA

LEVEL 1

LEVEL 2+

Attendance



Freshmen On Track

The percent of freshmen who earned five or more credits without failing more than one semester core class





2015

2016

School Connectedness

Students' reported sense of membership in the school community on the 5Essentials survey





2015

2016

Suspension Practices

The percent of students who received one or more out-of-school suspensions





Graduation Rate



College Enrollment of Graduates





2015

2016

Early College and Career Credential Attainment





2015

One-Year Dropout Rate



0%

2016

Parent Survey

School Community

VERY STRONG

Parent-Teacher Partnership

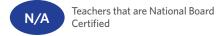
VERY STRONG

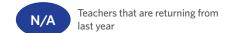
Quality of Facilities

VERY STRONG

Response Rate: 75%

Teachers





N/A Teacher attendance

