

# 2016 School Progress Report

### **UNO Charter School - Soccer Academy High School**

5025 S St. Louis Ave Chicago, Il 60632

(312)455-5446 • http://www.unocharterschools.org • @ChiPubSchools

# Level 1+ Level 2+ Level 2 Level 3 Not Enough Data

### **School Quality Rating**

This school recieved a Level 2+ rating based on the CPS School Quality Rating Policy (SQRP). More information about what this rating means and how it is calculated is available at cps.edu/sqrp.

### **Accountability Status: Not Applicable**

This school does not receive an official accountability status because its performance measures are determined by its contract with the Chicago Board of Education.

### **Student Growth**



Student Growth at this school was below average, which means that students' 2016 ACT composite scores were less than their predicted ACT composite scores, by -0.6 points. Growth is measured in average points above or below the average predicted score.



### **Student Attainment**



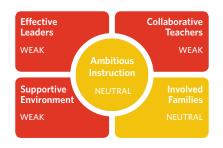
Student Attainment at this school was below average, which means ACT scores in Spring 2016 were lower than the national average score.



### School Culture & Climate



This school is "Not Yet Organized for Improvement" which means there are several weaknesses with the school's culture and climate, suggesting that the school is not set up for success. Results are based on student and teacher responses to the My Voice, My School 5Essentials survey. For more information on this survey and additional measures of school culture and climate visit cps.5-essentials.org.



career credentials while still in high school.

**Early College and Career Programs** 

Early College and Career Programs allow students to earn college credit or

This school has no Early College and Career Programs at this time.

Teacher Participation Rate: 88.6%

Student Participation Rate: 90.6%

### **Creative Schools**



This school is Developing in the arts. It occasionally meets the goals and priorities of the CPS Arts Education Plan including Staffing & Instruction, Partnerships, Community & Culture and Budget & Planning. To learn more, visit cpsarts.org/creative-schools-certification.

## Healthy Schools



Students learn better at healthy schools! This school is working towards achieving Healthy CPS. Schools must earn four badges to become Healthy CPS. Learn more by visiting cps.edu/healthycps.

### **Supportive Schools**



This school did not submit an application for the Supportive School Certification.

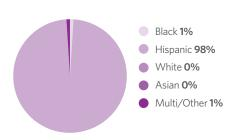
### **School Stats**

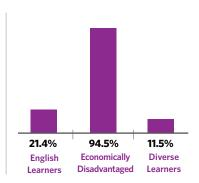
**School Type:** Charter

**Grades Served:** K-11 **Enrollment:** 677

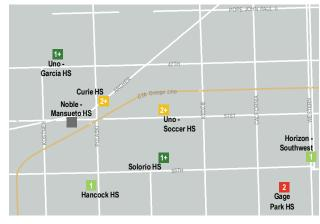
ADA Accessibility Level: Unknown

### **Demographics**





### **Neighborhood Map**



This map shows nearby schools and their SQRP ratings based on their performance in the 2015-16 school year. An interactive version of this map, the School Locator, is available at cps.edu/schools.

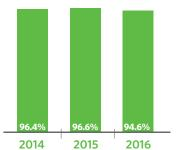
LEVEL 1 LEVEL 2+

LEVEL 2 LEVEL 3

LEVEL 1+

NOT ENOUGH DATA

### **Attendance**



### Freshmen On Track

The percent of freshmen who earned five or more credits without failing more than one semester core class

2015

2016

### **School Connectedness**

Students' reported sense of membership in the school community on the 5Essentials survey





2015

2016

### **Suspension Practices**

The percent of students who received one or more out-of-school suspensions





### **Graduation Rate**



### **College Enrollment of Graduates**





2015

2016

### **Early College and Career Credential Attainment**





2015 2016

### **One-Year Dropout Rate**



0.6%

2015

2016

### **Parent Survey**

### **School Community**

NOT ENOUGH DATA

### **Parent-Teacher Partnership**

NOT ENOUGH DATA

### **Quality of Facilities**

NOT ENOUGH DATA

Response Rate: <30%

### **Teachers**

Teachers that are National Board N/A Certified

Teachers that are returning from N/A last year

N/A Teacher attendance

