

2016 School Progress Report

Instituto Health Sciences Career Academy

2520 S Western Ave Chicago, II 60608 (773)890-8020 • http://healthacademy.idpl.org • @ChiPubSchools

Level 1+
Level 1
Level 2+
Level 2
Level 3
Not Enough Data

School Quality Rating

This school recieved a Level 1 rating based on the CPS School Quality Rating Policy (SQRP). More information about what this rating means and how it is calculated is available at cps.edu/sqrp.

Accountability Status: Not Applicable

This school does not receive an official accountability status because its performance measures are determined by its contract with the Chicago Board of Education.

Student Growth



Student Growth at this school was average, which means that students' 2016 ACT composite scores were close to their predicted ACT composite scores, by -0.4 points. Growth is measured in average points above or below the average predicted score.

Student Attainment

BELOW
AVERAGE

Student Attainment at this school was below average, which means ACT scores in Spring 2016 were lower than the national average score.

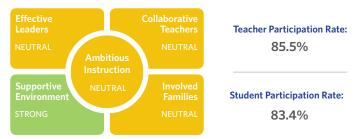




School Culture & Climate



This school is "Organized for Improvement" which means that the school has a strong culture and climate with only a few areas for improvement. Results are based on student and teacher responses to the My Voice, My School 5Essentials survey. For more information on this survey and additional measures of school culture and climate visit cps.5-essentials. org.



Creative Schools



This school has an arts designation of Incomplete Data, and may or may not meet the goals and priorities of the CPS Arts Education Plan, but the school has insufficient data available to complete an assessment. To learn more, visit cpsarts.org/creative-schools-certification.

Supportive Schools



This school did not submit an application for the Supportive School Certification.

Early College and Career Programs

Early College and Career Programs allow students to earn college credit or career credentials while still in high school.



Healthy Schools



Students learn better at healthy schools! This school is working towards achieving Healthy CPS. Schools must earn four badges to become Healthy CPS. Learn more by visiting cps.edu/healthycps.

2016 School Progress Report

School Stats

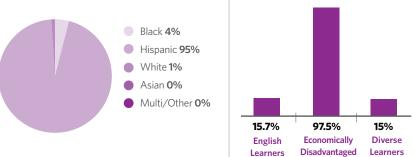
School Type: Charter

Enrollment: 769

Grades Served: 5-12

ADA Accessibility Level: Unknown

Demographics



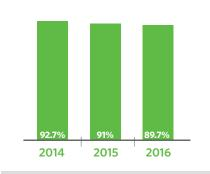
Neighborhood Map



in the 2015-16 school year. An interactive version of this map, the School Locator, is available at cps.edu/schools.



Attendance



Freshmen On Track The percent of freshmen who earned five

or more credits without failing more than one semester core class



School Connectedness Students' reported sense of membership in the

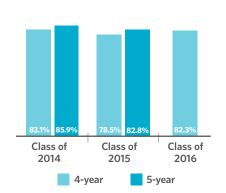


Suspension Practices

The percent of students who received one or more out-of-school suspensions



Graduation Rate



College Enrollment of Graduates



Early College and Career Credential Attainment

14.7%	54.1%
2015	2016
One-Year D	ropout Rate



0.8% 2015 2016

Teachers Teachers that are National Board N/A Certified Teachers that are returning from N/A last year N/A Teacher attendance

Parent Survey

NEUTRAL

NEUTRAL

NEUTRAL

Response Rate: 69%