

2016 School Progress Report

Urban Prep Academy for Young Men - Englewood

6201 S Stewart Ave Chicago, II 60621

(773)535-9724 • http://www.urbanprep.org • @ChiPubSchools



School Quality Rating

This school recieved a Level 2+ rating based on the CPS School Quality Rating Policy (SQRP). More information about what this rating means and how it is calculated is available at cps.edu/sqrp.

Accountability Status: Not Applicable

This school does not receive an official accountability status because its performance measures are determined by its contract with the Chicago Board of Education.

Student Growth



Student Growth at this school was average, which means that students' 2016 ACT composite scores were close to their predicted ACT composite scores, by -0.1 points. Growth is measured in average points above or below the average predicted



Student Attainment



Student Attainment at this school was below average, which means ACT scores in Spring 2016 were lower than the national average score.



School Culture & Climate



This school is "Partially Organized for Improvement" which means that the school's culture and climate has a few strengths, but also has several weaknesses. Results are based on student and teacher responses to the My Voice, My School 5Essentials survey. For more information on this survey and additional measures of school culture and climate visit cps.5essentials.org.



Teacher Participation Rate: 58.1%

Student Participation Rate: 84.9%

Creative Schools

Supportive Schools



This school has an arts designation of Incomplete Data, and may or may not meet the goals and priorities of the CPS Arts Education Plan, but the school has insufficient data available to complete an assessment. To learn more, visit cpsarts.org/creative-schools-certification.



This school did not submit an application for the Supportive School Certification.

Early College and Career Programs

Early College and Career Programs allow students to earn college credit or career credentials while still in high school.











This school has no Early College and Career Programs at this time.

Healthy Schools



Students learn better at healthy schools! This school is working towards achieving Healthy CPS. Schools must earn four badges to become Healthy CPS. Learn more by visiting cps.edu/healthycps.

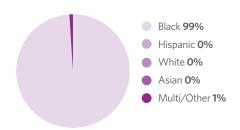
School Stats

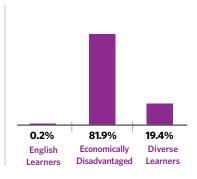
School Type: Charter

Grades Served: 9-12 **Enrollment:** 443

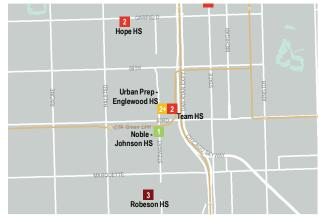
ADA Accessibility Level: First Floor Usable

Demographics





Neighborhood Map



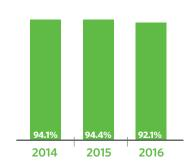
This map shows nearby schools and their SQRP ratings based on their performance in the 2015-16 school year. An interactive version of this map, the School Locator, is available at cps.edu/schools.

LEVEL 1 LEVEL 2+ LEVEL 2

NOT ENOUGH DATA

LEVEL 3

Attendance



Freshmen On Track

The percent of freshmen who earned five or more credits without failing more than one semester core class

2015

2016

School Connectedness

Students' reported sense of membership in the school community on the 5Essentials survey



WEAK

2015

2016

Suspension Practices

The percent of students who received one or more out-of-school suspensions



2016

Graduation Rate



College Enrollment of Graduates

2015

2016

Early College and Career Credential Attainment

3.9%

2015

2016

One-Year Dropout Rate

3.4%

2015

2016

Parent Survey

School Community

NOT ENOUGH DATA

Parent-Teacher Partnership

NOT ENOUGH DATA

Quality of Facilities

NOT ENOUGH DATA

Response Rate: <30%

Teachers

N/A

Teachers that are National Board Certified

N/A

Teachers that are returning from last year

N/A

Teacher attendance



