

2016 School Progress Report

Noble - Noble College Prep

1010 N Noble St Chicago, II 60622 (773)862-1449 • http://noblestreet.noblenetwork.org • @ChiPubSchools

Level 1+
Level 1
Level 2+
Level 2
Level 3
Not Enough Data

School Quality Rating

This school recieved a Level 1+ rating based on the CPS School Quality Rating Policy (SQRP). More information about what this rating means and how it is calculated is available at cps.edu/sqrp.

Accountability Status: Not Applicable

This school does not receive an official accountability status because its performance measures are determined by its contract with the Chicago Board of Education.

Student Growth

FAR ABOVE AVERAGE Student Growth at this school was far above average, which means that students' 2016 ACT composite scores were much greater than their predicted ACT composite scores, by 3.7 points. Growth is measured in average points above or below the average predicted score.

Student Attainment

ABOVE AVERAGE Student Attainment at this school was above average, which means ACT scores in Spring 2016 were higher than the national average score.



School Culture & Climate

WELL ORGANIZED This school is "Well-Organized for Improvement" which means that the school has a very strong culture and climate, suggesting the school is set up for success. Results are based on student and teacher responses to the My Voice, My School 5Essentials survey. For more information on this survey and additional measures of school culture and climate, visit cps.5-essentials.org.



Creative Schools



This school is Excelling in the arts. It meets the goals and priorities outlined in the CPS Arts Education Plan, including Staffing & Instruction, Partnerships, Community & Culture, and Budget & Planning. To learn more, visit cpsarts. org/creative-schools-certification.

Supportive Schools



This school did not submit an application for the Supportive School Certification.

Early College and Career Programs

Early College and Career Programs allow students to earn college credit or career credentials while still in high school.



This school has no Early College and Career Programs at this time.

Healthy Schools



Students learn better at healthy schools! This school is working towards achieving Healthy CPS. Schools must earn four badges to become Healthy CPS. Learn more by visiting cps.edu/healthycps.

School Stats

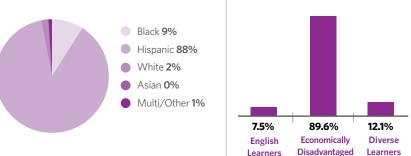
School Type: Charter

Enrollment: 626

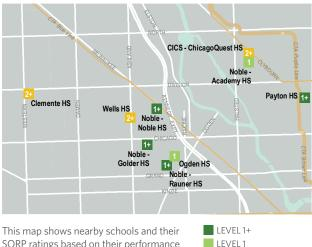
Grades Served: 9-12

ADA Accessibility Level: Unknown

Demographics



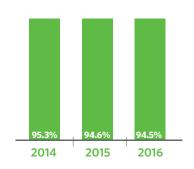
Neighborhood Map



SQRP ratings based on their performance in the 2015-16 school year. An interactive version of this map, the School Locator, is available at cps.edu/schools.



Attendance



Freshmen On Track The percent of freshmen who earned five

or more credits without failing more than one semester core class



School Connectedness

Students' reported sense of membership in the school community on the 5Essentials survey

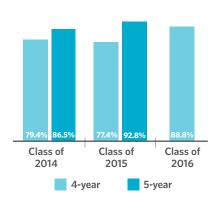


Suspension Practices

The percent of students who received one or more out-of-school suspensions



Graduation Rate



College Enrollment of Graduates

88.1%	84.7%
2015	2016

Early College and Career Credential Attainment



One-Year Dropout Rate



Teachers N/A Teachers that are National Board Certified N/A Teachers that are returning from last year

Parent Survey

School Community

Parent-Teacher Partnership

Quality of Facilities

Response Rate: <30%

Teacher attendance

N/A