

## 2016 School Progress Report

#### Calmeca Academy of Fine Arts and Dual Language

3456 W 38Th St Chicago, II 60632

(773)535-7000 • http://www.calmecaacademy.com • @ChiPubSchools

# Level 1+ Level 1 Level 2+ Level 2 Level 3 Not Enough Data

#### **School Quality Rating**

This school recieved a Level 1 rating based on the CPS School Quality Rating Policy (SQRP). More information about what this rating means and how it is calculated is available at cps.edu/sqrp.

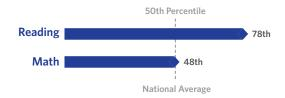
#### **Accountability Status: Good Standing**

This school is in Good Standing, based on this and last year's SQRP ratings. This means that the Local School Council (LSC) will oversee this school's funding allocations and Continuous Improvement Work Plan (CIWP). More information is available at cps.edu/LSC.

#### **Student Growth**



Student Growth at this school was above average, which means the change in NWEA test scores between Spring 2015 and Spring 2016 was greater at this school than at other schools nationally with the same pretest score.



#### **Student Attainment**



Student Attainment at this school was average, which means NWEA test scores in Spring 2016 were about the same as the national average score.



#### **School Culture & Climate**



This school is "Well-Organized for Improvement" which means that the school has a very strong culture and climate, suggesting the school is set up for success. Results are based on student and teacher responses to the My Voice, My School 5Essentials survey. For more information on this survey and additional measures of school culture and climate, visit cps.5-essentials.org.



**Teacher Participation Rate:** 

74.1%

**Student Participation Rate:** 

81.5%

## **Early Education Award**



This school's preschool program has earned a Gold Circle of Quality award from the statewide quality rating system, meeting and exceeding the highest quality of standards for early learning programs. For more information, visit excelerateillinois.com.

#### **Creative Schools**











This school is Excelling in the arts. It meets the goals and priorities outlined in the CPS Arts Education Plan, including Staffing & Instruction, Partnerships, Community & Culture, and Budget & Planning. To learn more, visit cpsarts. org/creative-schools-certification.

#### **Healthy Schools**



Students learn better at healthy schools! This school is working towards achieving Healthy CPS. Schools must earn four badges to become Healthy CPS. Learn more by visiting cps.edu/healthycps.

### **Supportive Schools**



This school has begun building support for social and emotional learning (SEL). Leaders and staff have assessed their school climate, and they are beginning to adopt best practices to support SEL for all students.

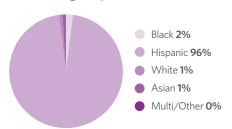
#### **School Stats**

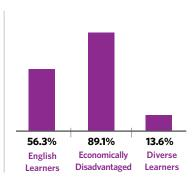
School Type: Neighborhood

**Grades Served: PE-8 Enrollment: 808** 

ADA Accessibility Level: Usable

#### **Demographics**





#### **Neighborhood Map**



**Parent Survey** 

NEUTRAL

NEUTRAL

STRONG

Response Rate: 36%

**Teachers** 

Teacher attendance

Certified

last year

6.3%

84.8%

90.1%

Teachers that are National Board

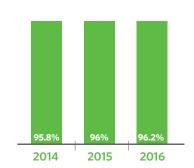
Teachers that are returning from

This map shows nearby schools and their SQRP ratings based on their performance in the 2015-16 school year. An interactive version of this map, the School Locator, is available at cps.edu/schools.

LEVEL 2+ LEVEL 2 LEVEL 3 NOT ENOUGH DATA

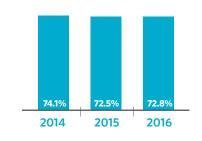
LEVEL 1

#### **Attendance**



#### **Grades 3-8 On Track**

The percent of students in grades 3-8 who have an attendance rate of 95% or greater and earned a C or higher in reading and math



**English Learners** 

The percent of students meeting annual

growth targets

#### **School Connectedness**

Students' reported sense of membership in the school community on the 5Essentials survey

**Classroom Rigor** 

Students' perception of rigor in

the classroom





2015

NEUTRA

2015

2016

**NEUTRAL** 

2016

The percent of students who received one



2015

2015

#### **Suspension Practices**

or more out-of-school suspensions



36.5%

2016

