

2016 School Progress Report

William K New Sullivan Elementary School

8331 S Mackinaw Ave Chicago, II 60617 (773)535-6585 • http://www.newsullivan.cps.edu • @ChiPubSchools

Level 1+ Level 2+ Level 2 Level 3 Not Enough Data

School Quality Rating

This school recieved a Level 2+ rating based on the CPS School Quality Rating Policy (SQRP). More information about what this rating means and how it is calculated is available at cps.edu/sqrp.

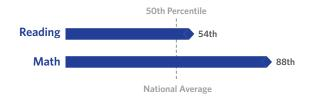
Accountability Status: Provisional Support

This school is in Provisional Support, based on this and last year's SQRP ratings. This means that the district may oversee this school's curriculum, student services, staff development, or budget. More information is available at cps.edu/LSC.

Student Growth



Student Growth at this school was above average, which means the change in NWEA test scores between Spring 2015 and Spring 2016 was greater at this school than at other schools nationally with the same pretest score.



Student Attainment



Student Attainment at this school was below average, which means NWEA test scores in Spring 2016 were lower than the national average score.



School Culture & Climate



This school is "Organized for Improvement" which means that the school has a strong culture and climate with only a few areas for improvement. Results are based on student and teacher responses to the My Voice, My School 5Essentials survey. For more information on this survey and additional measures of school culture and climate visit cps.5-essentials. org.



Teacher Participation Rate: 90.2%

70.270

Student Participation Rate: 99.9%

Early Education Award



This school's preschool program has earned a Gold Circle of Quality award from the statewide quality rating system, meeting and exceeding the highest quality of standards for early learning programs. For more information, visit excelerateillinois.com.

Creative Schools











This school is Developing in the arts. It occasionally meets the goals and priorities of the CPS Arts Education Plan including Staffing & Instruction, Partnerships, Community & Culture and Budget & Planning. To learn more, visit cpsarts.org/creative-schools-certification.

Healthy Schools



Students learn better at healthy schools! This school is working towards achieving Healthy CPS. Schools must earn four badges to become Healthy CPS. Learn more by visiting cps.edu/healthycps.

Supportive Schools



This school did not submit an application for the Supportive School Certification.

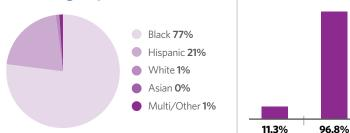
School Stats

School Type: Neighborhood

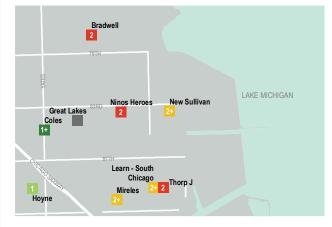
Enrollment: 494 **Grades Served:** PE-8

ADA Accessibility Level: Usable

Demographics



Neighborhood Map



This map shows nearby schools and their SQRP ratings based on their performance in the 2015-16 school year. An interactive version of this map, the School Locator, is available at cps.edu/schools.

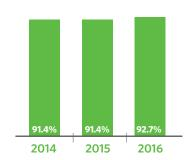
LEVEL 1+

LEVEL 1

LEVEL 2

NOT ENOUGH DATA

Attendance



Grades 3-8 On Track

Economically

Disadvantaged

English

Learners

20.4%

Diverse

Learners

The percent of students in grades 3-8 who have an attendance rate of 95% or greater and earned a C or higher in reading and math



School Connectedness

Students' reported sense of membership in the school community on the 5Essentials survey

Classroom Rigor

Students' perception of rigor in

the classroom





2015

2016

English Learners

The percent of students meeting annual growth targets





2015

2016

Suspension Practices

The percent of students who received one or more out-of-school suspensions





2015

2016

Parent Survey

School Community

STRONG

Parent-Teacher Partnership

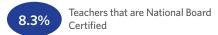
NEUTRAL

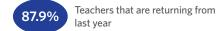
Quality of Facilities

VERY STRONG

Response Rate: 66%

Teachers





90% Teacher attendance





2016

