

2016 School Progress Report

Stone Elementary Scholastic Academy

6239 N Leavitt St Chicago, II 60659 (773)534-2045 • http://stoneacademy.net/ • @ChiPubSchools

Level 1+
Level 1
Level 2+
Level 2
Level 3
Not Enough Data

School Quality Rating

This school recieved a Level 1+ rating based on the CPS School Quality Rating Policy (SQRP). More information about what this rating means and how it is calculated is available at cps.edu/sqrp.

Accountability Status: Good Standing

This school is in Good Standing, based on this and last year's SQRP ratings. This means that the Local School Council (LSC) will oversee this school's funding allocations and Continuous Improvement Work Plan (CIWP). More information is available at cps.edu/LSC.

Student Growth



Student Growth at this school was above average, which means the change in NWEA test scores between Spring 2015 and Spring 2016 was greater at this school than at other schools nationally with the same pretest score.

Student Attainment



Student Attainment at this school was far above average, which means NWEA test scores in Spring 2016 were much higher than the national average score.

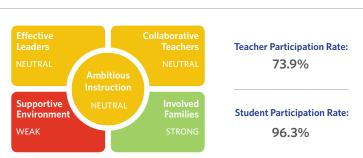


National Average

School Culture & Climate



This school is "Moderately Organized for Improvement" which means that the school has both strengths and weaknesses in their culture and climate. Results are based on student and teacher responses to the My Voice, My School 5Essentials survey. For more information on this survey and additional measures of school culture and climate visit cps.5essentials.org.



Early Education Award

This school does not have preschool program.



This school is Excelling in the arts. It meets the goals and priorities outlined in the CPS Arts Education Plan, including Staffing & Instruction, Partnerships, Community & Culture, and Budget & Planning. To learn more, visit cpsarts. org/creative-schools-certification.

Healthy Schools



Students learn better at healthy schools! This school is working towards achieving Healthy CPS. Schools must earn four badges to become Healthy CPS. Learn more by visiting cps.edu/healthycps.

Supportive Schools



This school has begun building support for social and emotional learning (SEL). Leaders and staff have assessed their school climate, and they are beginning to adopt best practices to support SEL for all students.

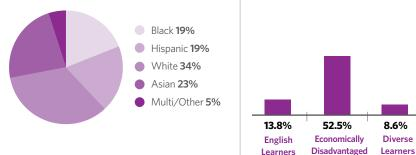
School Stats

School Type: Elementary Magnet

Enrollment: 625

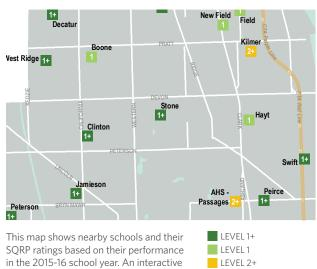
ADA Accessibility Level: Usable

Demographics



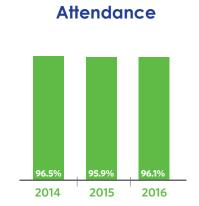
Grades Served: K-9

Neighborhood Map



version of this map, the School Locator, is available at cps.edu/schools.

LEVEL 2 LEVEL 3 NOT ENOUGH DATA



School Connectedness Students' reported sense of membership in the school community on the 5Essentials survey STRONG 2015 2016 **Classroom Rigor** Students' perception of rigor in the classroom STRONG NEUTRA 2015 2016

The percent of students in grades 3-8 who have an attendance rate of 95% or greater and earned a C or higher in reading and math 73.8 70.3 71%

2015

2016

2014

Grades 3-8 On Track

English Learners The percent of students meeting annual growth targets 31.5% 51 40 2016 2015

Suspension Practices The percent of students who received one or more out-of-school suspensions



Parent Survey

