

### 2016 School Progress Report

#### Ferdinand Peck Elementary School

3826 W 58Th St Chicago, II 60629 (773)535-2450 • http://www.peckelementary.org/ • @ChiPubSchools

Level 1+
Level 1
Level 2+
Level 2
Level 3
Not Enough Data

#### **School Quality Rating**

This school recieved a Level 1+ rating based on the CPS School Quality Rating Policy (SQRP). More information about what this rating means and how it is calculated is available at cps.edu/sqrp.

#### Accountability Status: Good Standing

This school is in Good Standing, based on this and last year's SQRP ratings. This means that the Local School Council (LSC) will oversee this school's funding allocations and Continuous Improvement Work Plan (CIWP). More information is available at cps.edu/LSC.

#### **Student Growth**

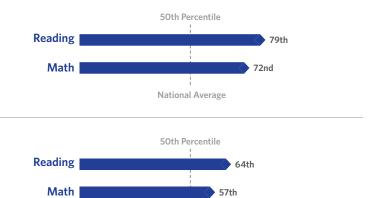


Student Growth at this school was above average, which means the change in NWEA test scores between Spring 2015 and Spring 2016 was greater at this school than at other schools nationally with the same pretest score.

#### **Student Attainment**



Student Attainment at this school was average, which means NWEA test scores in Spring 2016 were about the same as the national average score.



National Average

#### School Culture & Climate



This school is "Well-Organized for Improvement" which means that the school has a very strong culture and climate, suggesting the school is set up for success. Results are based on student and teacher responses to the My Voice, My School 5Essentials survey. For more information on this survey and additional measures of school culture and climate, visit cps.5-essentials.org.



#### **Early Education Award**



This school's preschool program has earned a Gold Circle of Quality award from the statewide quality rating system, meeting and exceeding the highest quality of standards for early learning programs. For more information, visit excelerateillinois.com.

#### **Creative Schools**



This school is Excelling in the arts. It meets the goals and priorities outlined in the CPS Arts Education Plan, including Staffing & Instruction, Partnerships, Community & Culture, and Budget & Planning. To learn more, visit cpsarts. org/creative-schools-certification.

#### **Healthy Schools**



Students learn better at healthy schools! This school is working towards achieving Healthy CPS. Schools must earn four badges to become Healthy CPS. Learn more by visiting cps.edu/healthycps.

#### **Supportive Schools**



This school has strong commitment and robust systems to support social and emotional learning (SEL). Documents, observations, and interviews demonstrate that SEL is a core part of students' experience and the learning environment meets CPS School Climate Standards.

#### 2016 School Progress Report

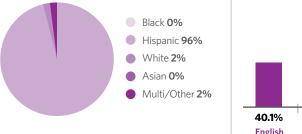
#### **School Stats**

School Type: Neighborhood

Enrollment: 1,646

ADA Accessibility Level: Usable

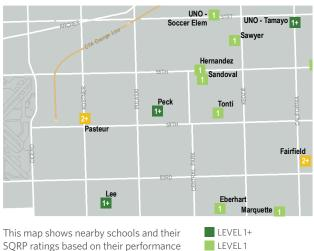
#### Demographics



## 40.1% 85.5% 9% English Economically Diverse Learners Disadvantaged Learners

Grades Served: PE-9

#### **Neighborhood Map**



SQRP ratings based on their performance in the 2015-16 school year. An interactive version of this map, the School Locator, is available at cps.edu/schools. LEVEL 1+ LEVEL 1 LEVEL 2+ LEVEL 2 LEVEL 3 NOT ENOUGH DATA

# Attendance

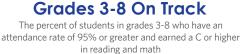
 95.8%
 95.7%
 96.3%

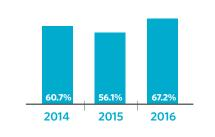
 2014
 2015
 2016



2016

2015





#### English Learners The percent of students meeting annual growth targets 50.8% 2015 2016

Suspension Practices The percent of students who received one or more out-of-school suspensions



#### Parent Survey

