

# 2016 School Progress Report

# **Oriole Park Elementary School**

5424 N Oketo Ave Chicago, II 60656 (773)534-1201 • http://www.orioleparkschool.com • @ChiPubSchools

Level 1+
Level 1
Level 2+
Level 2
Level 3
Not Enough Data

#### **School Quality Rating**

This school recieved a Level 1+ rating based on the CPS School Quality Rating Policy (SQRP). More information about what this rating means and how it is calculated is available at cps.edu/sqrp.

### Accountability Status: Good Standing

This school is in Good Standing, based on this and last year's SQRP ratings. This means that the Local School Council (LSC) will oversee this school's funding allocations and Continuous Improvement Work Plan (CIWP). More information is available at cps.edu/LSC.

# **Student Growth**

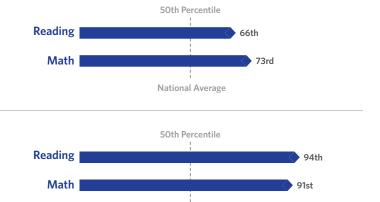


Student Growth at this school was above average, which means the change in NWEA test scores between Spring 2015 and Spring 2016 was greater at this school than at other schools nationally with the same pretest score.

# **Student Attainment**



Student Attainment at this school was far above average, which means NWEA test scores in Spring 2016 were much higher than the national average score.



National Average

Effective Leaders STRONG Ambitious Instruction Supportive Environment STRONG VERY STRONG D Student Participation Rate: 65.3% Student Participation Rate: 90.5%

# School Culture & Climate

WELL ORGANIZED This school is "Well-Organized for Improvement" which means that the school has a very strong culture and climate, suggesting the school is set up for success. Results are based on student and teacher responses to the My Voice, My School 5Essentials survey. For more information on this survey and additional measures of school culture and climate, visit cps.5-essentials.org.





This school's preschool program has earned a Gold Circle of Quality award from the statewide quality rating system, meeting and exceeding the highest quality of standards for early learning programs. For more information, visit excelerateillinois.com.

# **Creative Schools**



This school is Excelling in the arts. It meets the goals and priorities outlined in the CPS Arts Education Plan, including Staffing & Instruction, Partnerships, Community & Culture, and Budget & Planning. To learn more, visit cpsarts. org/creative-schools-certification.

# **Healthy Schools**



Students learn better at healthy schools! This school is working towards achieving Healthy CPS. Schools must earn four badges to become Healthy CPS. Learn more by visiting cps.edu/healthycps.

# **Supportive Schools**



This school did not submit an application for the Supportive School Certification.

#### 2016 School Progress Report

# **School Stats**

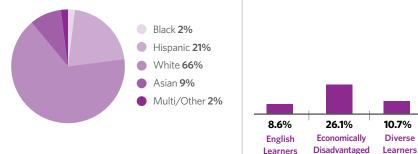
School Type: Neighborhood

Enrollment: 709

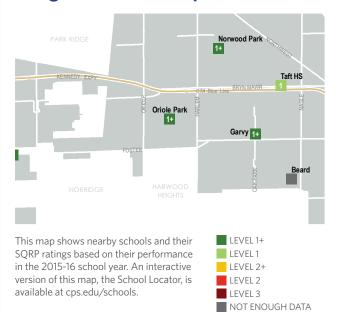
Grades Served: PE-8

ADA Accessibility Level: Not Accessible

# **Demographics**



# **Neighborhood Map**



# Attendance

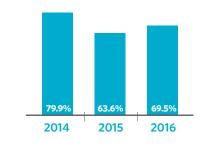
2014 2016 2015

## School Connectedness Students' reported sense of membership in the school community on the 5Essentials survey VERY STRONG 2015 2016 **Classroom Rigor** Students' perception of rigor in the classroom STRONG



## Grades 3-8 On Track

The percent of students in grades 3-8 who have an attendance rate of 95% or greater and earned a C or higher in reading and math



#### **English Learners** The percent of students meeting annual growth targets 57.9% 70% 2016 2015

**Suspension Practices** The percent of students who received one or more out-of-school suspensions



# **Parent Survey**



