

2016 School Progress Report

Isabelle C O'Keeffe Elementary School

6940 S Merrill Ave Chicago, II 60649 (773)535-0600 • http://okeeffe.auslchicago.org • @ChiPubSchools

Level 1+
Level 1
Level 2+
Level 2
Level 3
Not Enough Data

School Quality Rating

This school recieved a Level 1 rating based on the CPS School Quality Rating Policy (SQRP). More information about what this rating means and how it is calculated is available at cps.edu/sqrp.

Accountability Status: Intensive Support

This school is in Intensive Support, due to being the subject of a previous school action. This means that the district will continue to oversee this school's funding allocations and Continuous Improvement Work Plan (CIWP). More information is available at cps.edu/LSC.

Student Growth

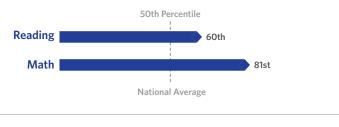


Student Growth at this school was above average, which means the change in NWEA test scores between Spring 2015 and Spring 2016 was greater at this school than at other schools nationally with the same pretest score.

Student Attainment



Student Attainment at this school was below average, which means NWEA test scores in Spring 2016 were lower than the national average score.





Ambitious

Instruction

VERY STRONG

School Culture & Climate



This school is "Well-Organized for Improvement" which means that the school has a very strong culture and climate, suggesting the school is set up for success. Results are based on student and teacher responses to the My Voice, My School 5Essentials survey. For more information on this survey and additional measures of school culture and climate, visit cps.5-essentials.org.





This school's preschool program has earned a Gold Circle of Quality award from the statewide quality rating system, meeting and exceeding the highest quality of standards for early learning programs. For more information, visit excelerateillinois.com.

Creative Schools



This school is Excelling in the arts. It meets the goals and priorities outlined in the CPS Arts Education Plan, including Staffing & Instruction, Partnerships, Community & Culture, and Budget & Planning. To learn more, visit cpsarts. org/creative-schools-certification.

Healthy Schools

Supportive Environmer



Students learn better at healthy schools! This school is working towards achieving Healthy CPS. Schools must earn four badges to become Healthy CPS. Learn more by visiting cps.edu/healthycps.

Teacher Participation Rate:

79.2%

Student Participation Rate:

86.9%

Supportive Schools



This school did not submit an application for the Supportive School Certification.

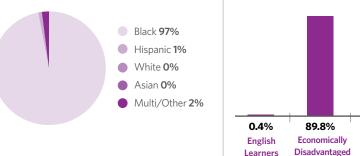
School Stats

School Type: Neighborhood

Enrollment: 713

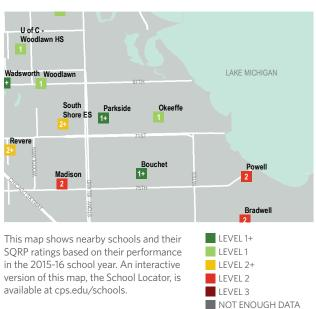
ADA Accessibility Level: Usable

Demographics



Grades Served: PE-8

Neighborhood Map



Attendance



School ConnectednessStudents' reported sense of membership
in the school community on the
SEssentials surveyMEUTRALOTTO STRONG2015STRONG2015Classroom RigorStudents' perception of rigor in
the classroomVERY
STRONG

2016

2015

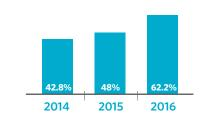


The percent of students in grades 3-8 who have an attendance rate of 95% or greater and earned a C or higher in reading and math

9.5%

Diverse

Learners



English Learners The percent of students meeting annual growth targets N/A N/A 2015 2016

Suspension Practices The percent of students who received one or more out-of-school suspensions



Parent Survey

