

2016 School Progress Report

Blair Early Childhood Center

6751 W 63Rd Pl Chicago, Il 60638

(773)535-2076 • http://www.blairearlychildhood.org • @ChiPubSchools

Level 1+

Level 2+ Level 2

Level 3 Not Enough Data

School Quality Rating

This school does not have enough data for a rating according to the CPS School Quality Rating Policy (SQRP) at this time. To learn more, visit cps.edu/sqrp.

Accountability Status: Good Standing

This school is in Good Standing, based on this and last year's SQRP ratings. This means that the Local School Council (LSC) will oversee this school's funding allocations and Continuous Improvement Work Plan (CIWP). More information is available at cps.edu/LSC.

Student Growth



CPS does not have enough information about students' NWEA test scores to determine growth for this school.



Student Attainment



CPS does not have enough information about students' NWEA test scores to determine attainment for this school.



School Culture & Climate



This school is "Well-Organized for Improvement" which means that the school has a very strong culture and climate, suggesting the school is set up for success. Results are based on student and teacher responses to the My Voice, My School 5Essentials survey. For more information on this survey and additional measures of school culture and climate, visit cps.5-essentials.org.



Teacher Participation Rate: 99.9%

Student Participation Rate:

Early Education Award



This school's preschool program has earned a Gold Circle of Quality award from the statewide quality rating system, meeting and exceeding the highest quality of standards for early learning programs. For more information, visit excelerateillinois.com.

Creative Schools











This school is Excelling in the arts. It meets the goals and priorities outlined in the CPS Arts Education Plan, including Staffing & Instruction, Partnerships, Community & Culture, and Budget & Planning. To learn more, visit cpsarts. org/creative-schools-certification.

Healthy Schools



Students learn better at healthy schools! This school is working towards achieving Healthy CPS. Schools must earn four badges to become Healthy CPS. Learn more by visiting cps.edu/healthycps.

Supportive Schools



This school has begun building support for social and emotional learning (SEL). Leaders and staff have assessed their school climate, and they are beginning to adopt best practices to support SEL for all students.

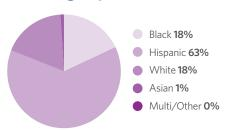
School Stats

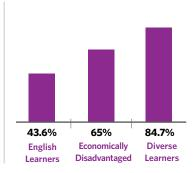
School Type: Special Education

Grades Served: PE-1 Enrollment: 163

ADA Accessibility Level: Not Accessible

Demographics





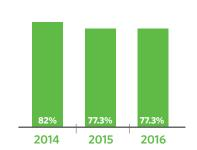
Neighborhood Map



This map shows nearby schools and their SQRP ratings based on their performance in the 2015-16 school year. An interactive version of this map, the School Locator, is available at cps.edu/schools.



Attendance



N/A N/A N/A

2015

2014

Grades 3-8 On Track

The percent of students in grades 3-8 who have an attendance rate of 95% or greater and earned a C or higher in reading and math

School Connectedness

Students' reported sense of membership in the school community on the 5Essentials survey



Classroom Rigor

Students' perception of rigor in

the classroom

2016

2015

2015



English Learners

The percent of students meeting annual growth targets



2016

Suspension Practices

The percent of students who received one or more out-of-school suspensions



Parent Survey

School Community

VERY STRONG

Parent-Teacher Partnership

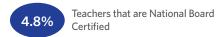
VERY STRONG

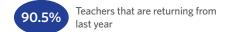
Quality of Facilities

VERY STRONG

Response Rate: 50%

Teachers





Teacher attendance