

# 2016 School Progress Report

# **Joseph Lovett Elementary School**

6333 W Bloomingdale Ave Chicago, II 60639 (773)534-3130 • http://www.lovettelementary.org • @ChiPubSchools

# Level 1+

### Level 1 Level 2+

Not Enough Data

Level 3

#### **School Quality Rating**

This school recieved a Level 1+ rating based on the CPS School Quality Rating Policy (SQRP). More information about what this rating means and how it is calculated is available at cps.edu/sqrp.

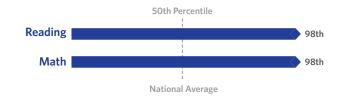
#### **Accountability Status: Good Standing**

This school is in Good Standing, based on this and last year's SQRP ratings. This means that the Local School Council (LSC) will oversee this school's funding allocations and Continuous Improvement Work Plan (CIWP). More information is available at cps.edu/LSC.

#### **Student Growth**



Student Growth at this school was far above average, which means the change in NWEA test scores between Spring 2015 and Spring 2016 was much greater at this school than at other schools nationally with the same pretest score.



#### **Student Attainment**



Student Attainment at this school was average, which means NWEA test scores in Spring 2016 were about the same as the national average score.



### **School Culture & Climate**



This school is "Well-Organized for Improvement" which means that the school has a very strong culture and climate, suggesting the school is set up for success. Results are based on student and teacher responses to the My Voice, My School 5Essentials survey. For more information on this survey and additional measures of school culture and climate, visit cps.5-essentials.org.



**Teacher Participation Rate:** 

81.5%

Student Participation Rate: 94.1%

# **Early Education Award**



This school's preschool program has earned a Silver Circle of Quality award from the statewide quality rating system, meeting the quality of standards for early learning programs. For more information, visit excelerateillinois.com.

# **Creative Schools**











This school is Developing in the arts. It occasionally meets the goals and priorities of the CPS Arts Education Plan including Staffing & Instruction, Partnerships, Community & Culture and Budget & Planning. To learn more, visit cpsarts.org/creative-schools-certification.

# **Healthy Schools**



Students learn better at healthy schools! This school is working towards achieving Healthy CPS. Schools must earn four badges to become Healthy CPS. Learn more by visiting cps.edu/healthycps.

# Supportive Schools



This school did not submit an application for the Supportive School Certification.

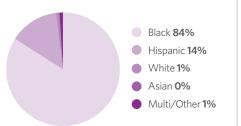
### **School Stats**

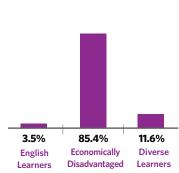
School Type: Neighborhood

**Grades Served: PE-8 Enrollment:** 424

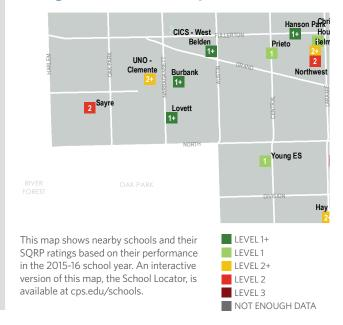
ADA Accessibility Level: Not Accessible

# **Demographics**

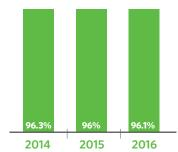


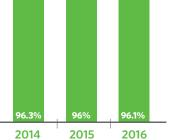


### **Neighborhood Map**



#### **Attendance**





#### **School Connectedness**

Students' reported sense of membership in the school community on the 5Essentials survey





2015

2016

# **Classroom Rigor**

Students' perception of rigor in the classroom



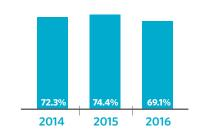


2015

2016

#### **Grades 3-8 On Track**

The percent of students in grades 3-8 who have an attendance rate of 95% or greater and earned a C or higher in reading and math



### **English Learners**

The percent of students meeting annual growth targets



7.1%

2015

2016

### **Suspension Practices**

The percent of students who received one or more out-of-school suspensions



1.4%

2015

2016

### **Parent Survey**

#### **School Community**

**VERY STRONG** 

#### **Parent-Teacher Partnership**

VERY STRONG

#### **Quality of Facilities**

VERY STRONG

Response Rate: 44%

#### **Teachers**

8%

Teachers that are National Board Certified

83.3%

Teachers that are returning from last year

Teacher attendance

