

# 2016 School Progress Report

### **Rodolfo Lozano Bilingual & International Ctr ES**

1501 N Greenview Ave Chicago, II 60642 (773)534-4750 • http://lozano1501.org • @ChiPubSchools

Level 1+
Level 1
Level 2+
Level 2
Level 3
Not Enough Data

### **School Quality Rating**

This school recieved a Level 1 rating based on the CPS School Quality Rating Policy (SQRP). More information about what this rating means and how it is calculated is available at cps.edu/sqrp.

### Accountability Status: Good Standing

This school is in Good Standing, based on this and last year's SQRP ratings. This means that the Local School Council (LSC) will oversee this school's funding allocations and Continuous Improvement Work Plan (CIWP). More information is available at cps.edu/LSC.

### **Student Growth**

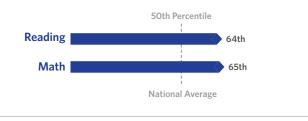


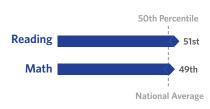
Student Growth at this school was average, which means the change in NWEA test scores between Spring 2015 and Spring 2016 was about the same at this school as at other schools nationally with the same pretest score.

### **Student Attainment**



Student Attainment at this school was average, which means NWEA test scores in Spring 2016 were about the same as the national average score.





### **School Culture & Climate**



This school is "Well-Organized for Improvement" which means that the school has a very strong culture and climate, suggesting the school is set up for success. Results are based on student and teacher responses to the My Voice, My School 5Essentials survey. For more information on this survey and additional measures of school culture and climate, visit cps.5-essentials.org.



### **Early Education Award**



This school's preschool program has earned a Gold Circle of Quality award from the statewide quality rating system, meeting and exceeding the highest quality of standards for early learning programs. For more information, visit excelerateillinois.com.

### **Creative Schools**



This school is Developing in the arts. It occasionally meets the goals and priorities of the CPS Arts Education Plan including Staffing & Instruction, Partnerships, Community & Culture and Budget & Planning. To learn more, visit cpsarts.org/creative-schools-certification.

### **Healthy Schools**



Students learn better at healthy schools! This school is working towards achieving Healthy CPS. Schools must earn four badges to become Healthy CPS. Learn more by visiting cps.edu/healthycps.

### **Supportive Schools**



This school did not submit an application for the Supportive School Certification.

### 2016 School Progress Report

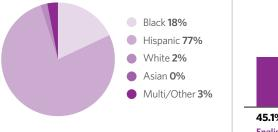
### **School Stats**

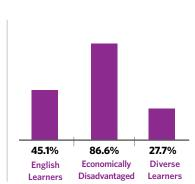
School Type: Neighborhood

Enrollment: 253

ADA Accessibility Level: Usable

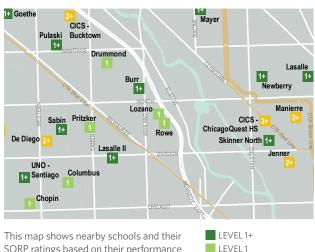
### Demographics





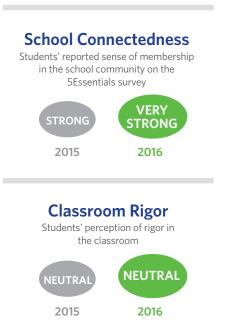
Grades Served: PE-8

### **Neighborhood Map**



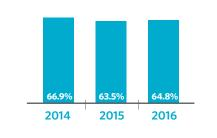
SQRP ratings based on their performance in the 2015-16 school year. An interactive version of this map, the School Locator, is available at cps.edu/schools. LEVEL 1+ LEVEL 1 LEVEL 2+ LEVEL 2 LEVEL 3 NOT ENOUGH DATA

# Attendance



## Grades 3-8 On Track

attendance rate of 95% or greater and earned a C or higher in reading and math



### English Learners The percent of students meeting annual growth targets 43.7% 2015 2016

Suspension Practices The percent of students who received one or more out-of-school suspensions



### Parent Survey

