

2016 School Progress Report

Myra Bradwell Communications Arts & Sciences ES

7736 S Burnham Ave Chicago, II 60649

(773)535-6600 • http://auslchicago.org/schools/pages/bradwell • @ChiPubSchools

Level 1+ Level 2 Level 2 Level 3 Not Enough Data

School Quality Rating

This school recieved a Level 2 rating based on the CPS School Quality Rating Policy (SQRP). More information about what this rating means and how it is calculated is available at cps.edu/sqrp.

Accountability Status: Intensive Support

This school is in Intensive Support, based on this and last year's SQRP ratings. This means that the district will continue to oversee this school's funding allocations and Continuous Improvement Work Plan (CIWP). More information is available at cps.edu/LSC.

Student Growth



Student Growth at this school was below average, which means the change in NWEA test scores between Spring 2015 and Spring 2016 was less at this school than at other schools nationally with the same pretest score.



Student Attainment



Student Attainment at this school was below average, which means NWEA test scores in Spring 2016 were lower than the national average score.



School Culture & Climate



This school is "Well-Organized for Improvement" which means that the school has a very strong culture and climate, suggesting the school is set up for success. Results are based on student and teacher responses to the My Voice, My School 5Essentials survey. For more information on this survey and additional measures of school culture and climate, visit cps.5-essentials.org.



Teacher Participation Rate:

86.8%

Student Participation Rate:

85.3%

Early Education Award



This school's preschool program has earned a Silver Circle of Quality award from the statewide quality rating system, meeting the quality of standards for early learning programs. For more information, visit excelerateillinois.com.

Creative Schools











This school is Strong in the arts. It nearly meets the goals and priorities outlined in the CPS Arts Education Plan, including Staffing & Instruction, Partnerships, Community & Culture, and Budget & Planning. To learn more, visit cpsarts.org/creative-schools-certification.

Healthy Schools



Students learn better at healthy schools! This school is working towards achieving Healthy CPS. Schools must earn four badges to become Healthy CPS. Learn more by visiting cps.edu/healthycps.

Supportive Schools



This school did not submit an application for the Supportive School Certification.

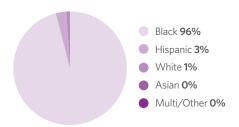
School Stats

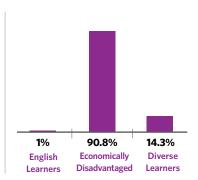
School Type: Neighborhood

Grades Served: PE-8 Enrollment: 704

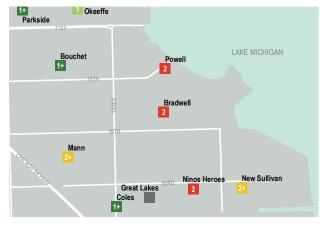
ADA Accessibility Level: Usable

Demographics





Neighborhood Map



This map shows nearby schools and their SQRP ratings based on their performance in the 2015-16 school year. An interactive version of this map, the School Locator, is available at cps.edu/schools.

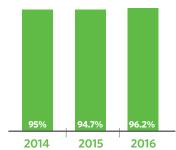
LEVEL 2+ LEVEL 2 LEVEL 3

LEVEL 1+

LEVEL 1

NOT ENOUGH DATA

Attendance



School Connectedness

Students' reported sense of membership in the school community on the 5Essentials survey





2015

2016

Classroom Rigor

Students' perception of rigor in the classroom



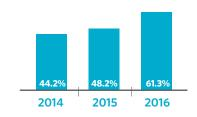


2015

2016

Grades 3-8 On Track

The percent of students in grades 3-8 who have an attendance rate of 95% or greater and earned a C or higher in reading and math



English Learners

The percent of students meeting annual growth targets





2015

2016

Suspension Practices

The percent of students who received one or more out-of-school suspensions



2015



Parent Survey

School Community

NOT ENOUGH DATA

Parent-Teacher Partnership

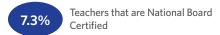
NOT ENOUGH DATA

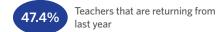
Quality of Facilities

NOT ENOUGH DATA

Response Rate: <30%

Teachers





90.6% Teacher attendance

