

## 2016 School Progress Report

#### John J Audubon Elementary School

3500 N Hoyne Ave Chicago, II 60618 (773)534-5470 • http://www.audubonelementary.org/ • @ChiPubSchools



88th

94th

89th

80th

#### Level 1+ Level 1 Level 2+ Level 2 Level 2 Level 3 Not Enough Data

#### **School Quality Rating**

This school recieved a Level 1+ rating based on the CPS School Quality Rating Policy (SQRP). More information about what this rating means and how it is calculated is available at cps.edu/sqrp.

#### Accountability Status: Good Standing

This school is in Good Standing, based on this and last year's SQRP ratings. This means that the Local School Council (LSC) will oversee this school's funding allocations and Continuous Improvement Work Plan (CIWP). More information is available at cps.edu/LSC.

50th Percentile

National Average

50th Percentile

National Average

### **Student Growth**



Student Growth at this school was above average, which means the change in NWEA test scores between Spring 2015 and Spring 2016 was greater at this school than at other schools nationally with the same pretest score.

#### **Student Attainment**



Student Attainment at this school was far above average, which means NWEA test scores in Spring 2016 were much higher than the national average score.





This school is "Partially Organized for Improvement" which means that the school's culture and climate has a few strengths, but also has several weaknesses. Results are based on student and teacher responses to the My Voice, My School 5Essentials survey. For more information on this survey and additional measures of school culture and climate visit cps.5essentials.org.



#### **Early Education Award**



This school's preschool program has earned a Gold Circle of Quality award from the statewide quality rating system, meeting and exceeding the highest quality of standards for early learning programs. For more information, visit excelerateillinois.com.

#### **Creative Schools**



This school is Excelling in the arts. It meets the goals and priorities outlined in the CPS Arts Education Plan, including Staffing & Instruction, Partnerships, Community & Culture, and Budget & Planning. To learn more, visit cpsarts. org/creative-schools-certification.

### **Healthy Schools**

Reading

Reading

Math

Math



Students learn better at healthy schools! This school is working towards achieving Healthy CPS. Schools must earn four badges to become Healthy CPS. Learn more by visiting cps.edu/healthycps.

#### **Supportive Schools**



This school did not submit an application for the Supportive School Certification.

#### **School Stats**

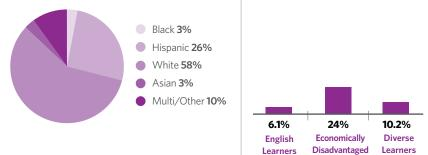
School Type: Neighborhood

Enrollment: 570

Grades Served: PE-9

ADA Accessibility Level: Not Accessible

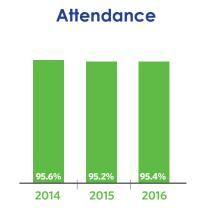
### Demographics

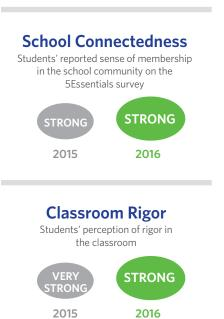


#### **Neighborhood Map**



SQRP ratings based on their performance in the 2015-16 school year. An interactive version of this map, the School Locator, is available at cps.edu/schools. LEVEL 1+ LEVEL 1 LEVEL 2+ LEVEL 2 LEVEL 3 NOT ENOUGH DATA





# The percent of students in grades 3-8 who have an attendance rate of 95% or greater and earned a C or higher in reading and math

Grades 3-8 On Track

 65%
 61.2%
 63.3%

 2014
 2015
 2016

#### English Learners The percent of students meeting annual growth targets 50% 2015 2016

Suspension Practices The percent of students who received one or more out-of-school suspensions



#### Parent Survey

