

2016 School Progress Report

Moving Everest Charter School

416 N Laramie Ave Chicago, II 60644-1906 (312)683-9695 • http://www.movingeverest.org/ • @ChiPubSchools

Level 1+

Level 2+ Level 2

Not Enough Data

School Quality Rating

This school does not have enough data for a rating according to the CPS School Quality Rating Policy (SQRP) at this time. To learn more, visit cps.edu/sqrp.

Accountability Status: Not Applicable

This school does not receive an official accountability status because its performance measures are determined by its contract with the Chicago Board of Education.

Student Growth



CPS does not have enough information about students' NWEA test scores to determine growth for this school.

Reading N/A

Math N/A

National Average

Student Attainment



CPS does not have enough information about students' NWEA test scores to determine attainment for this school.

Reading N/A

Math N/A

National Average

School Culture & Climate



This school is "Organized for Improvement" which means that the school has a strong culture and climate with only a few areas for improvement. Results are based on student and teacher responses to the My Voice, My School 5Essentials survey. For more information on this survey and additional measures of school culture and climate visit cps.5-essentials. org.



Teacher Participation Rate:

87.5%

Student Participation Rate:

0%

Early Education Award

This school does not have preschool program.

Creative Schools











This school has an arts designation of Incomplete Data, and may or may not meet the goals and priorities of the CPS Arts Education Plan, but the school has insufficient data available to complete an assessment. To learn more, visit cpsarts.org/creative-schools-certification.

Healthy Schools



Students learn better at healthy schools! This school is working towards achieving Healthy CPS. Schools must earn four badges to become Healthy CPS. Learn more by visiting cps.edu/healthycps.

Supportive Schools



This school did not submit an application for the Supportive School Certification.

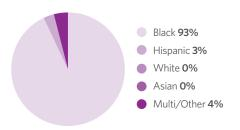
School Stats

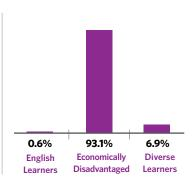
School Type: Charter

Enrollment: 175 **Grades Served:** PK-1

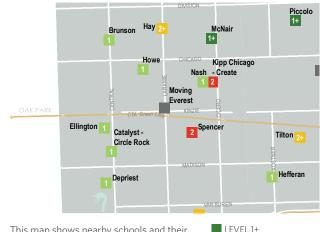
ADA Accessibility Level: Unknown

Demographics





Neighborhood Map



This map shows nearby schools and their SQRP ratings based on their performance in the 2015-16 school year. An interactive version of this map, the School Locator, is available at cps.edu/schools.

LEVEL 3

NOT ENOUGH DATA

LEVEL 1

LEVEL 2+

LEVEL 2

Attendance



The percent of students in grades 3-8 who have an attendance rate of 95% or greater and earned a C or higher in reading and math

Grades 3-8 On Track



School Connectedness

Students' reported sense of membership in the school community on the 5Essentials survey



Classroom Rigor

Students' perception of rigor in

the classroom

2015

N/A

2016

English Learners

The percent of students meeting annual growth targets



Suspension Practices

The percent of students who received one or more out-of-school suspensions



Parent Survey

School Community

VERY STRONG

Parent-Teacher Partnership

VERY STRONG

Quality of Facilities

VERY STRONG

Response Rate: 63%

Teachers

