

2016 School Progress Report

UNO Charter School - Rogers Park

7416 N Ridge Ave Chicago, II 60645 (312)455-5442 • http://www.unocharterschools.org • @ChiPubSchools



School Quality Rating

This school recieved a Level 2 rating based on the CPS School Quality Rating Policy (SQRP). More information about what this rating means and how it is calculated is available at cps.edu/sqrp.

Accountability Status: Not Applicable

This school does not receive an official accountability status because its performance measures are determined by its contract with the Chicago Board of Education.

Student Growth

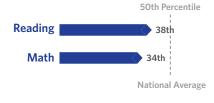


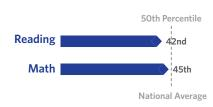
Student Growth at this school was below average, which means the change in NWEA test scores between Spring 2015 and Spring 2016 was less at this school than at other schools nationally with the same pretest score.

Student Attainment



Student Attainment at this school was average, which means NWEA test scores in Spring 2016 were about the same as the national average score.





School Culture & Climate



This school is "Not Yet Organized for Improvement" which means there are several weaknesses with the school's culture and climate, suggesting that the school is not set up for success. Results are based on student and teacher responses to the My Voice, My School 5Essentials survey. For more information on this survey and additional measures of school culture and climate visit cps.5-essentials.org.



Early Education Award

This school does not have preschool program.

Creative Schools

This school is Emerging in the arts. It rarely meets the goals and priorities outlined in the CPS Arts Education Plan including Staffing & Instruction, Partnerships, Community & Culture, and Budget & Planning. To learn more, visit cpsarts.org/creative-schools-certification.

Healthy Schools



Students learn better at healthy schools! This school is working towards achieving Healthy CPS. Schools must earn four badges to become Healthy CPS. Learn more by visiting cps.edu/healthycps.

Supportive Schools



This school did not submit an application for the Supportive School Certification.

2016 School Progress Report

School Stats

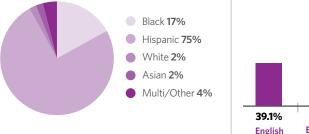
School Type: Charter

Enrollment: 764

Grades Served: K-11

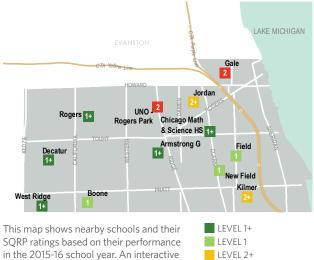
ADA Accessibility Level: Unknown

Demographics



39.1% 91.5% 12.4% English Economically Diverse Learners Disadvantaged Learners

Neighborhood Map



SQRP ratings based on their performance in the 2015-16 school year. An interactive version of this map, the School Locator, is available at cps.edu/schools.



Attendance	Grades 3-8 On Track The percent of students in grades 3-8 who have an attendance rate of 95% or greater and earned a C or higher in reading and math	Parent Survey
		School Community NOT ENOUGH DATA
		Parent-Teacher Partnership NOT ENOUGH DATA
96.5% 96% 96% 2014 2015 2016	N/A N/A N/A 2014 2015 2016	Quality of Facilities NOT ENOUGH DATA Response Rate: <30%
School Connectedness Students' reported sense of membership in the school community on the 5Essentials survey	English LearnersThe percent of students meeting annual growth targets37.5%22.7%	Teachers N/A Teachers that are National Board Certified
2015 2016	2015 2016	N/A Teachers that are returning from last year
Classroom Rigor Students' perception of rigor in the classroom	Suspension Practices The percent of students who received one or more out-of-school suspensions	N/A Teacher attendance
NEUTRAL VERY WEAK	N/A N/A	
2015 2016	2015 2016	