

2016 School Progress Report

UNO Charter School - PFC Omar E. Torres

4248 W 47th St Chicago, II 60632

(773)579-3475 • http://www.unocharterschools.org • @ChiPubSchools

Level 1+ Level 1 Level 2+

Not Enough Data

Level 2

Level 3

School Quality Rating
This school recieved a Level 1+ rating base

This school recieved a Level 1+ rating based on the CPS School Quality Rating Policy (SQRP). More information about what this rating means and how it is calculated is available at cps.edu/sqrp.

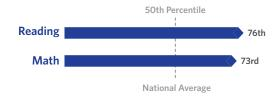
Accountability Status: Not Applicable

This school does not receive an official accountability status because its performance measures are determined by its contract with the Chicago Board of Education.

Student Growth



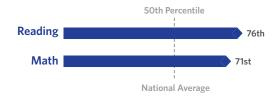
Student Growth at this school was above average, which means the change in NWEA test scores between Spring 2015 and Spring 2016 was greater at this school than at other schools nationally with the same pretest score.



Student Attainment



Student Attainment at this school was above average, which means NWEA test scores in Spring 2016 were higher than the national average score.



School Culture & Climate



This school is "Not Yet Organized for Improvement" which means there are several weaknesses with the school's culture and climate, suggesting that the school is not set up for success. Results are based on student and teacher responses to the My Voice, My School 5Essentials survey. For more information on this survey and additional measures of school culture and climate visit cps.5-essentials.org.



Teacher Participation Rate: 79.4%

Student Participation Rate: 92.1%

Early Education Award

This school does not have preschool program.

Healthy Schools



Students learn better at healthy schools! This school is working towards achieving Healthy CPS. Schools must earn four badges to become Healthy CPS. Learn more by visiting cps.edu/healthycps.

Creative Schools











This school is Excelling in the arts. It meets the goals and priorities outlined in the CPS Arts Education Plan, including Staffing & Instruction, Partnerships, Community & Culture, and Budget & Planning. To learn more, visit cpsarts. org/creative-schools-certification.

Supportive Schools



This school did not submit an application for the Supportive School Certification.

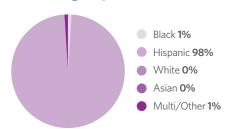
School Stats

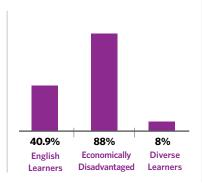
School Type: Charter

Grades Served: K-8 Enrollment: 640

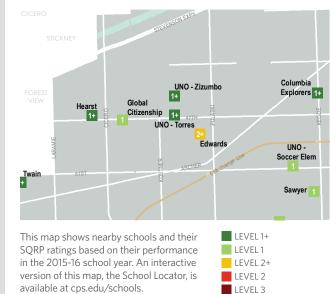
ADA Accessibility Level: Unknown

Demographics

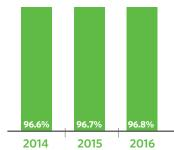




Neighborhood Map



Attendance



School Connectedness

Students' reported sense of membership in the school community on the 5Essentials survey





2015

2016

Classroom Rigor

Students' perception of rigor in the classroom





2016

2015

Grades 3-8 On Track

The percent of students in grades 3-8 who have an attendance rate of 95% or greater and earned a C or higher in reading and math



English Learners

The percent of students meeting annual growth targets



48%

2015

2016

Suspension Practices

The percent of students who received one or more out-of-school suspensions



N/A 2016

Parent Survey

NOT ENOUGH DATA

School Community

NOT ENOUGH DATA

Parent-Teacher Partnership

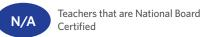
NOT ENOUGH DATA

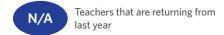
Quality of Facilities

NOT ENOUGH DATA

Response Rate: <30%

Teachers





Teacher attendance